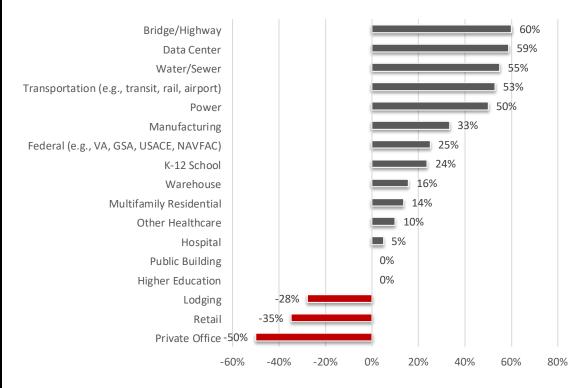


## 2024 Construction Outlook Ohio Survey Results

Total Responses: 32. Responses varied for some questions. Percentages are based on responses to each question and may not sum to 100 due to rounding.

 Compared to 2023, do you expect the available dollar value of projects you compete for in 2024 to be higher/lower/about the same (answer for all market areas in which your business operates) Responses: 32

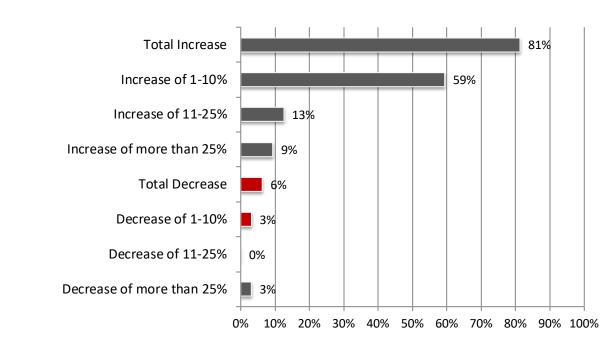
Net % expecting 2024 value of projects to be Higher or Lower than 2023



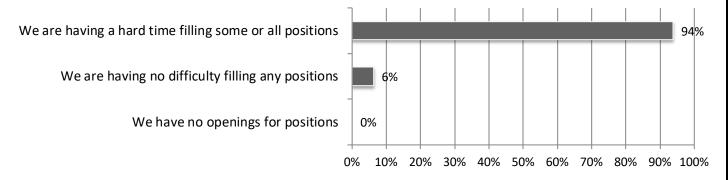
Higher	Lower	Same
65%	5%	30%
65%	6%	29%
60%	5%	35%
59%	6%	35%
56%	6%	39%
57%	24%	19%
35%	10%	55%
33%	10%	57%
32%	16%	53%
32%	18%	50%
35%	25%	40%
30%	25%	45%
19%	19%	63%
21%	21%	58%
17%	44%	39%
9%	43%	48%
9%	59%	32%

\*Net equals difference between number of "Higher" and "Lower" responses as percent of total.

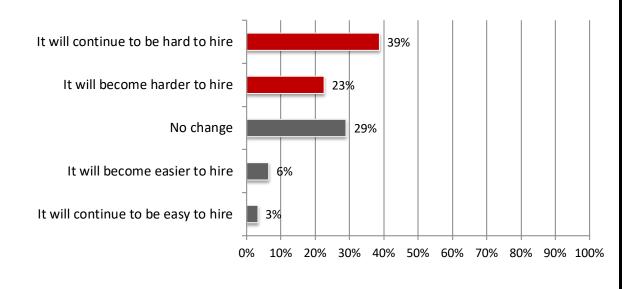
#### 2. What percentage change do you expect in your headcount in 2024? Responses: 32

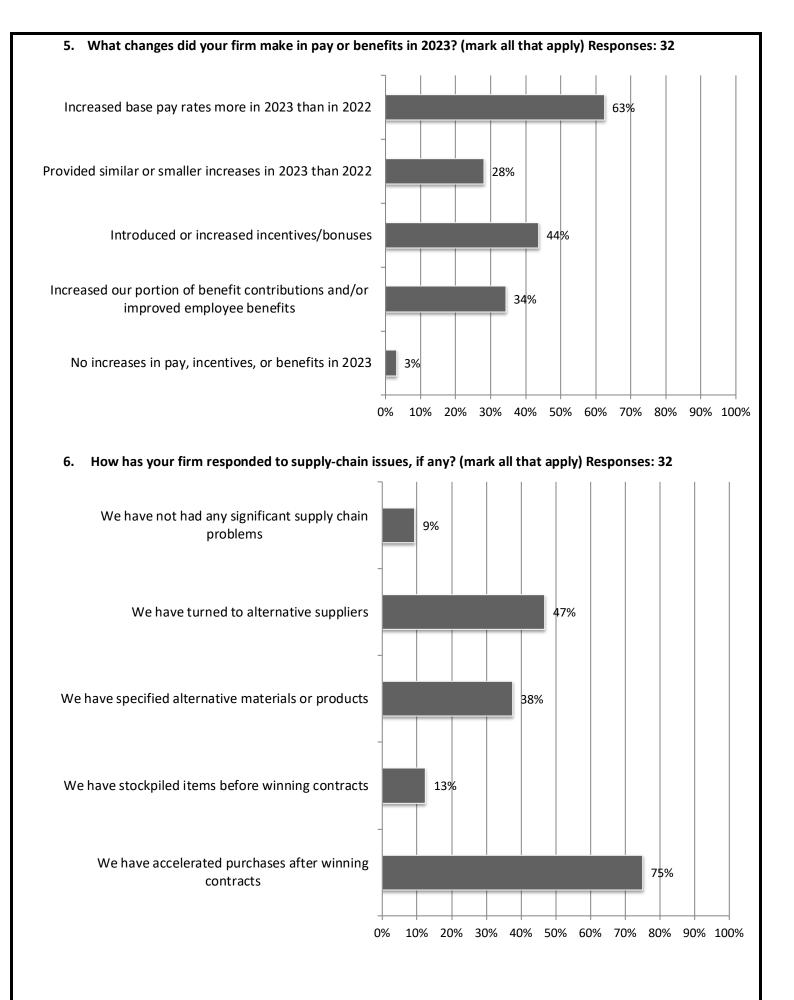


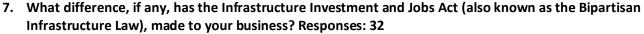
### 3. How would you describe your current situation in filling salaried and hourly craft positions? Responses: 32

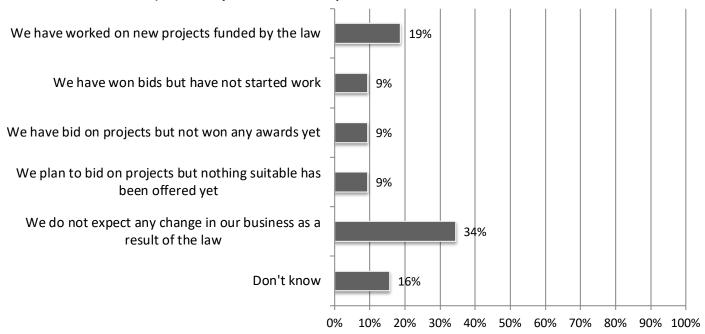


## 4. Do you expect any changes in the availability of hourly craft or salaried personnel over the coming 12 months? Responses: 31

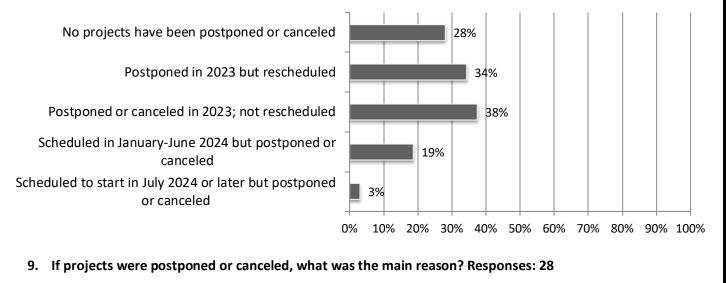


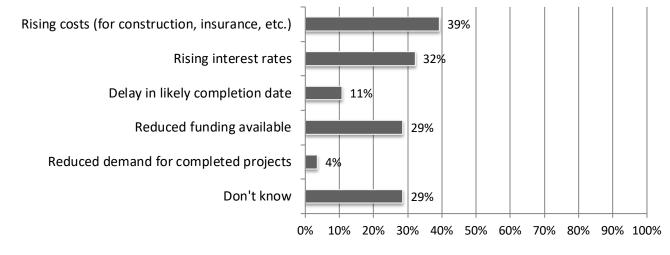


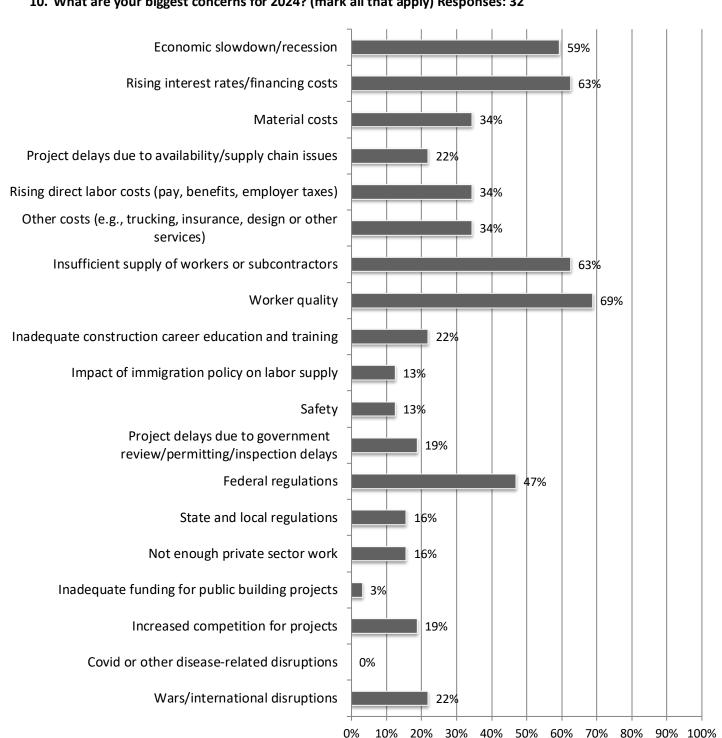




8. Did an owner postpone or cancel any projects that were scheduled to start in 2023 or 2024? (mark all that apply) Responses: 32

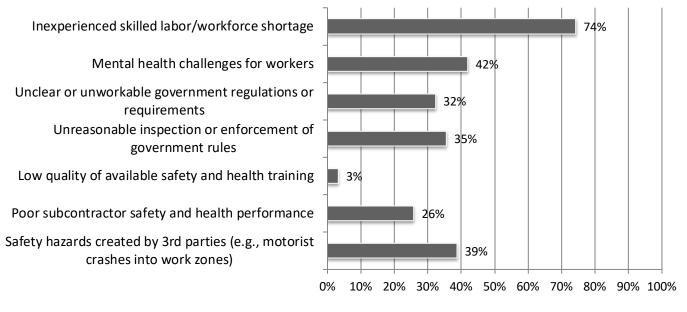






### 10. What are your biggest concerns for 2024? (mark all that apply) Responses: 32

# 11. What challenges, if any, do you see regarding the safety and health of your firm's workers? (mark all that apply) Responses: 31



#### 12. Does your company invest in: Responses: 30

	Initial Investment	Increased Investment	Decreased Investment	No Investment
Artificial intelligence	27%	20%	0%	53%
Robotics	15%	15%	0%	69%
Drones	14%	28%	3%	55%
Autonomous equipment or vehicles	4%	8%	4%	84%
3-D printing	4%	13%	0%	83%
Offsite production	8%	32%	4%	56%

13. Compared to 2024, will your firm's 2023 investment in the following technologies change? (mark all that apply) Responses: 30

	Increase	Decrease	No change
Accounting software	53%	0%	47%
Human resources (HR) software	41%	3%	55%
Tool/asset management/tracking	41%	0%	59%
Document management software	40%	3%	57%
Project management software	37%	3%	60%
Client relationship management (CRM) software	36%	7%	57%
Payroll software	33%	3%	63%
Fleet tracking/management software	31%	3%	66%
Estimating software	27%	3%	70%
Subcontractor bid management/ITB software	25%	0%	75%
Project collaboration software	24%	0%	76%
Scheduling software	21%	3%	76%
Building Information Modeling (BIM)	18%	0%	82%
Service management software	14%	7%	79%
Prequalification software	7%	4%	89%

