

Supported by:

sage Construction and Real Estate

2022 Construction Outlook Over \$500 Million Survey Results

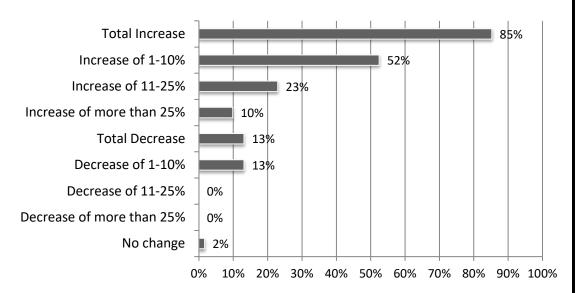
Total Responses: 62. Responses varied for some questions. Percentages are based on responses to each question and may not sum to 100 due to rounding.

 Compared to 2021, do you expect the available dollar value of projects you compete for in 2022 to be higher/lower/about the same (answer for all market areas in which your business operates): Responses: 61

Market	Higher	Lower	Same	Net*	US Net
Water/Sewer	67%	9%	23%	58%	50%
Bridge/Highway	64%	7%	30%	57%	57%
Transportation	60%	9%	30%	51%	51%
Other Healthcare (e.g., clinic, testing or screening facility, medical lab)	60%	13%	27%	48%	41%
Data Center	59%	10%	32%	49%	31%
Warehouse	57%	7%	36%	50%	41%
Hospital	55%	12%	33%	43%	38%
Manufacturing	51%	16%	33%	35%	27%
Federal (e.g., VA, GSA, USACE, NAVFAC)	48%	6%	46%	42%	37%
Higher Education	47%	14%	39%	33%	16%
Power	46%	15%	39%	32%	35%
Multifamily Residential	42%	21%	37%	21%	32%
K-12 School	32%	27%	41%	5%	19%
Public Building	30%	23%	47%	7%	20%
Private Office	17%	43%	40%	-26%	-8%
Lodging	16%	36%	48%	-20%	6%
Retail	7%	56%	37%	-49%	-8%

^{*}Net equals difference between number of "Higher" and "Lower" responses as percent of total.

2. What percent change do you expect in your headcount in 2022? Responses: 61



3. How would you describe your current situation in filling salaried and hourly craft positions? Responses: 60

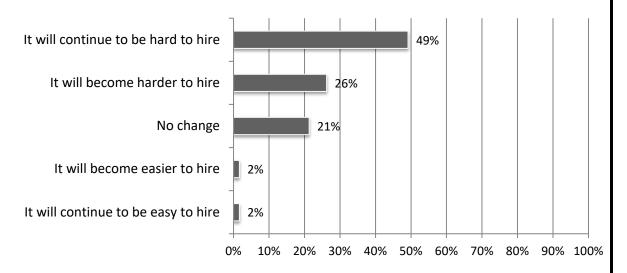
We are having a hard time filling some or all positions

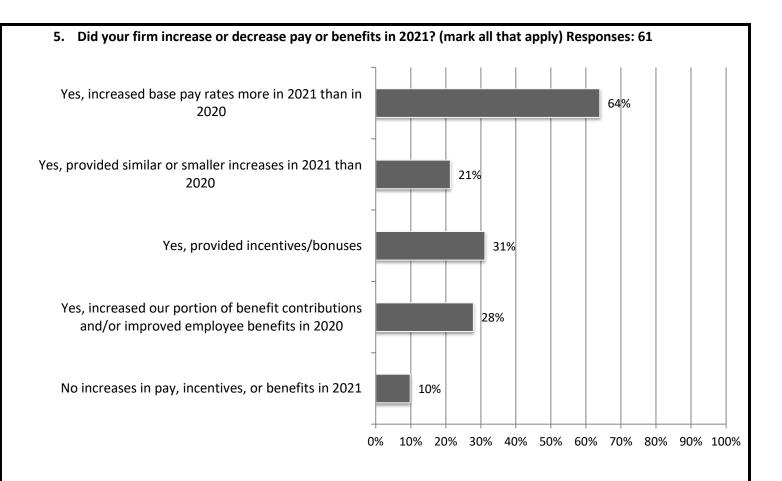
We are having no difficulty filling any positions

We have no openings for positions

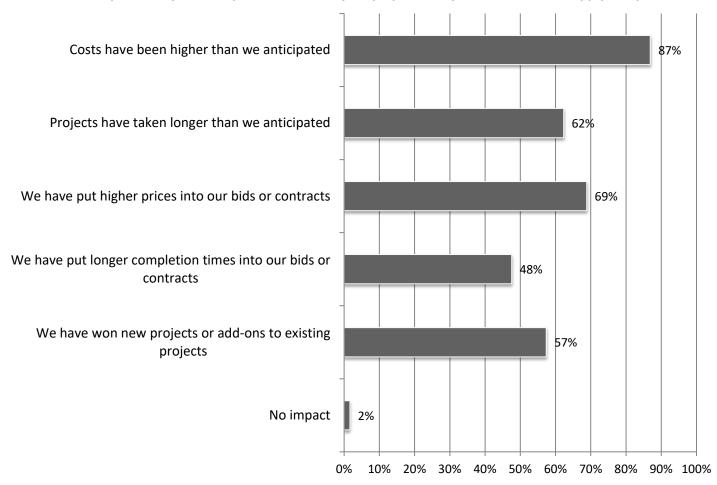
0% 10% 20% 30% 40% 50% 60% 70% 80% 90% 100%

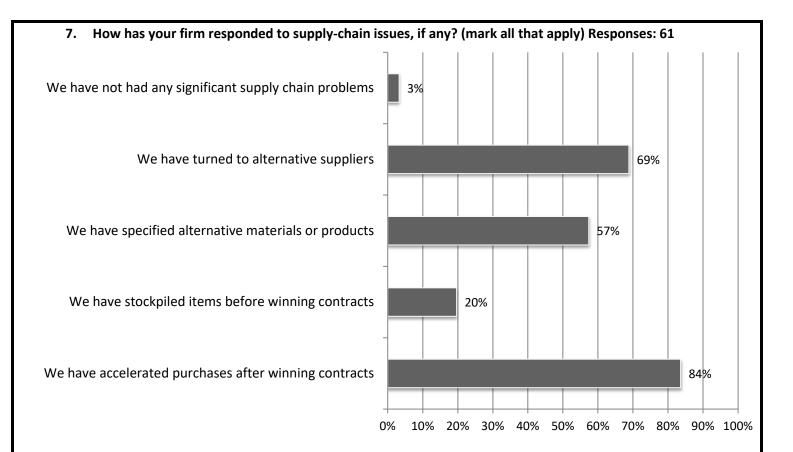
4. Do you expect any changes in the availability of hourly craft or salaried personnel over the coming 12 months? Responses: 61



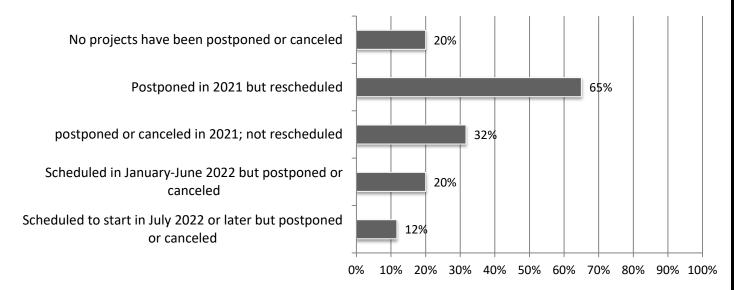




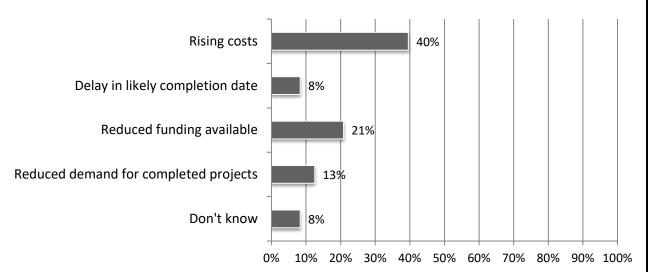




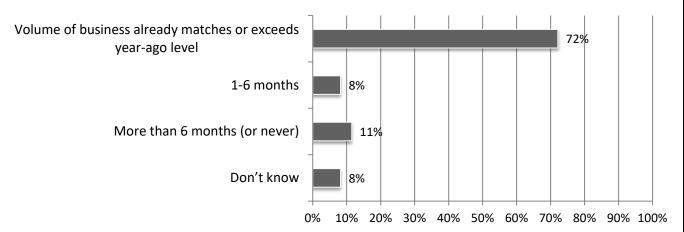
8. Did an owner postpone or cancel any projects that were scheduled to start in 2021 or 2022? (mark all that apply) Responses: 60

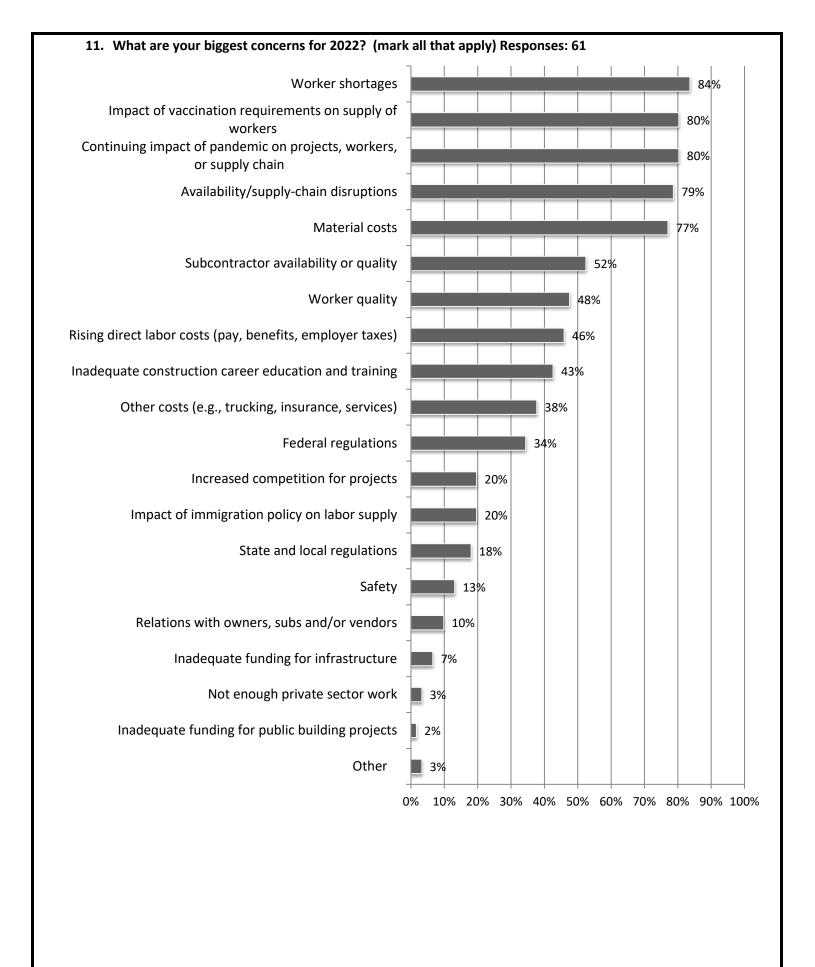


9. If projects were postponed or canceled, what was the main reason? Responses: 48

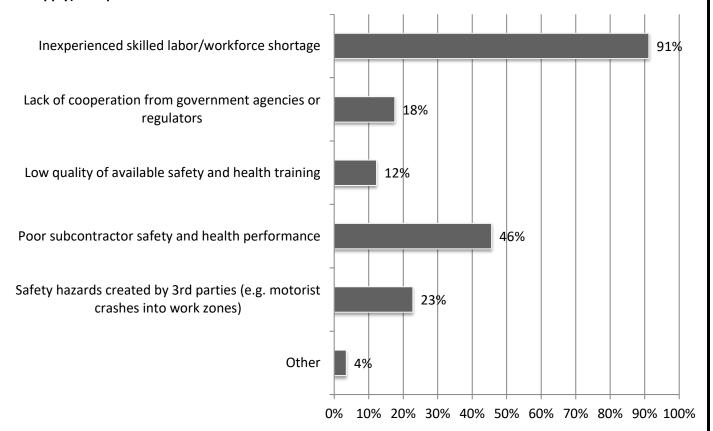


10. When do you expect your firm's volume of business will return to its normal level relative to one year earlier? Responses: 61



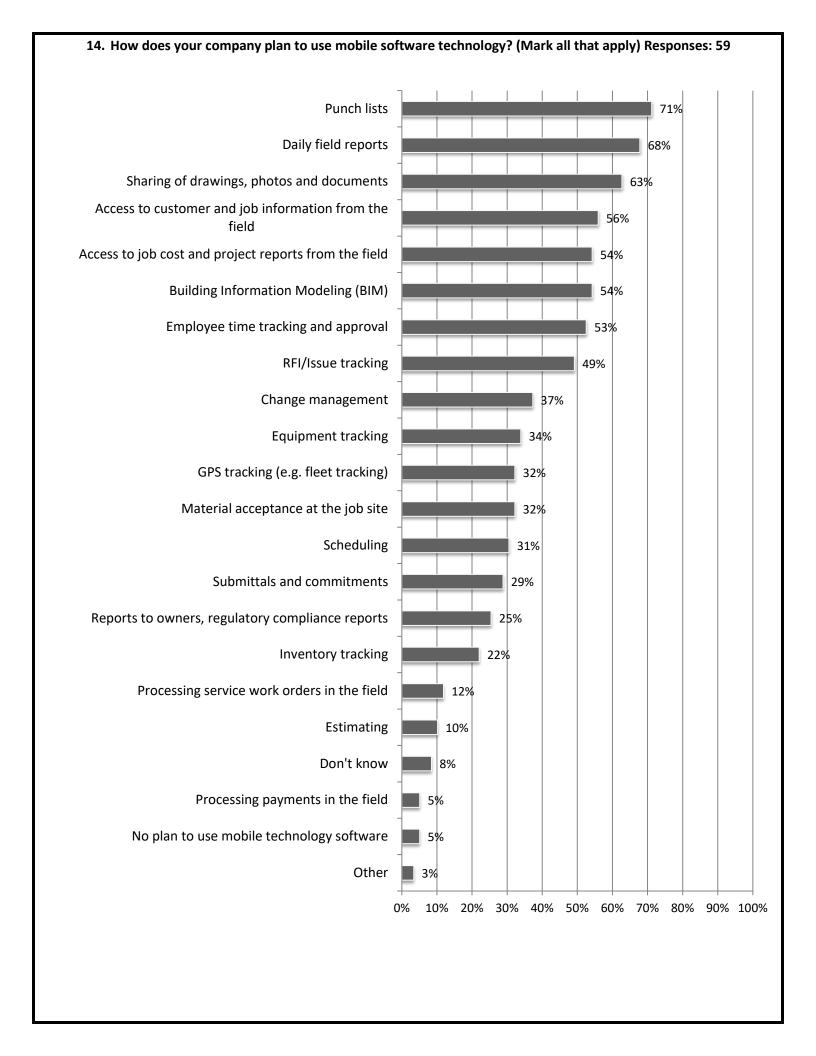


12. What challenges, if any, do you see regarding the safety and health of your firm's workers (mark all that apply)? Responses: 57

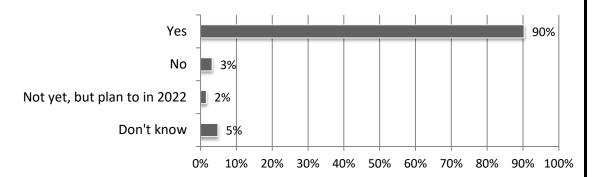


13. Compared to 2021, will your firm's 2022 investment in the following technologies change? (mark all that apply) Responses: 60

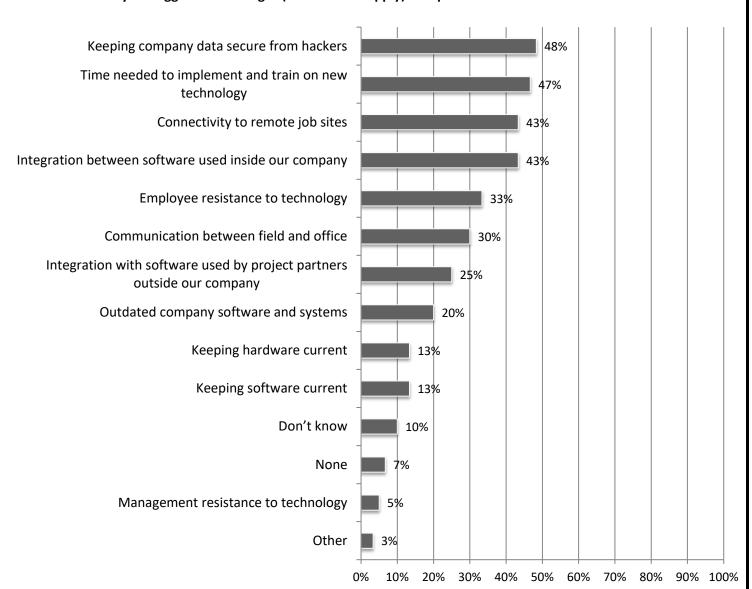
	Increase	Decrease	No change
Human resources (HR) software	52%	4%	45%
Project management software	43%	2%	55%
Document management software	42%	4%	55%
Building Information Modeling (BIM)	31%	3%	66%
Project collaboration software	28%	4%	68%
Tool/asset management/tracking	27%	2%	71%
Estimating software	27%	4%	70%
Fleet tracking/management software	25%	4%	71%
Accounting software	21%	4%	75%
Client relationship management (CRM) software	20%	4%	77%
Payroll software	20%	4%	77%
Scheduling software	15%	4%	81%
Prequalification software	13%	6%	81%
Subcontractor bid management/ITB software	10%	2%	88%
Service management software	6%	4%	90%



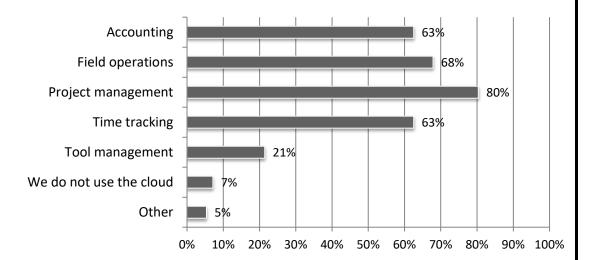
15. Does your firm currently have a formal IT plan to support your business objectives? Responses: 62



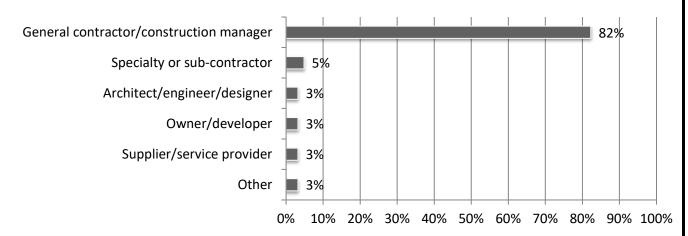
16. What are your biggest IT challenges (mark all that apply)? Responses: 60



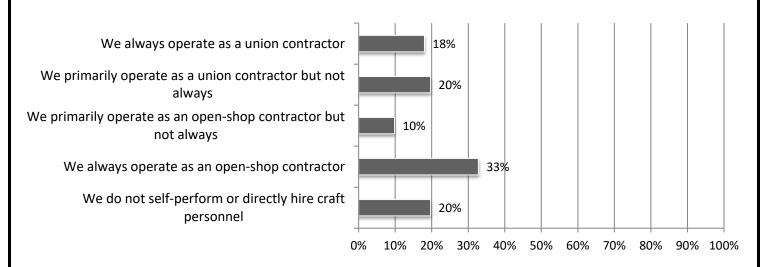
17. Does your firm use cloud-hosted technology in any of the following ways (mark all that apply)? Responses: 56



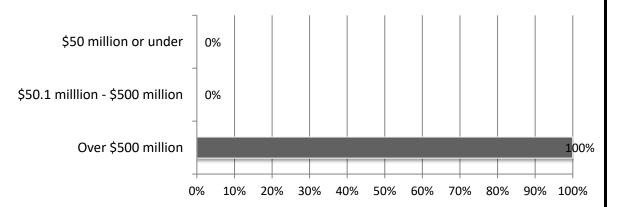
18. What best describes your firm? Responses: 62



19. When you self-perform construction work, do you operate as a union contractor or an open-shop contractor? Responses: 61



20. Estimate the total dollar amount of work your firm performed in 2021. Responses: 62



21. How many total employees does your firm employ at all of its locations? Responses: 62

