

Supported by:

sage Construction and Real Estate

2022 Construction Outlook Illinois Survey Results

Total Responses: 24. Responses varied for some questions. Percentages are based on responses to each question and may not sum to 100 due to rounding.

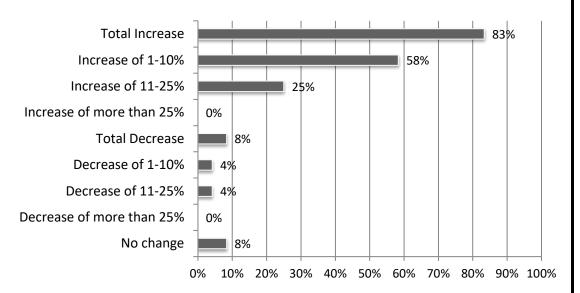
 Compared to 2021, do you expect the available dollar value of projects you compete for in 2022 to be higher/lower/about the same (answer for all market areas in which your business operates):

Responses: 24

Market	Higher	Lower	Same	Net*	US Net
Data Center	60%	7%	33%	53%	31%
Bridge/Highway	59%	6%	35%	53%	57%
Higher Education	58%	11%	32%	47%	16%
K-12 School	58%	5%	37%	53%	19%
Warehouse	57%	7%	36%	50%	41%
Federal (e.g., VA, GSA, USACE, NAVFAC)	50%	6%	44%	44%	37%
Transportation	47%	7%	47%	40%	51%
Water/Sewer	47%	13%	40%	33%	50%
Hospital	42%	5%	53%	37%	38%
Other Healthcare (e.g., clinic, testing or screening facility, medical lab)	42%	5%	53%	37%	41%
Public Building	42%	16%	42%	26%	20%
Multifamily Residential	40%	20%	40%	20%	32%
Manufacturing	35%	18%	47%	18%	27%
Retail	24%	35%	41%	-12%	-8%
Power	23%	23%	54%	0%	35%
Private Office	18%	47%	35%	-29%	-8%
Lodging	17%	33%	50%	-17%	6%

^{*}Net equals difference between number of "Higher" and "Lower" responses as percent of total.

2. What percent change do you expect in your headcount in 2022? Responses: 24



3. How would you describe your current situation in filling salaried and hourly craft positions? Responses: 24

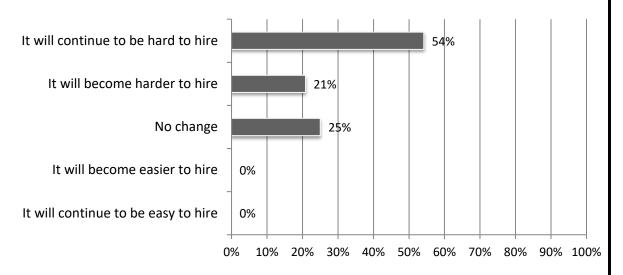
We are having a hard time filling some or all positions

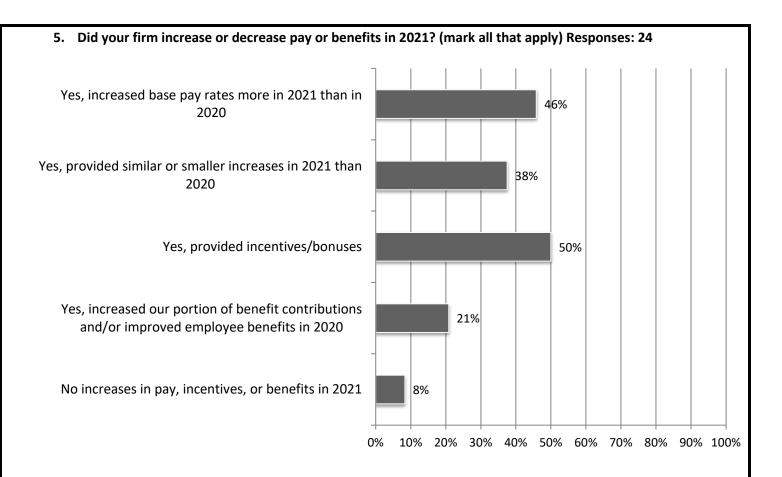
We are having no difficulty filling any positions


We have no openings for positions

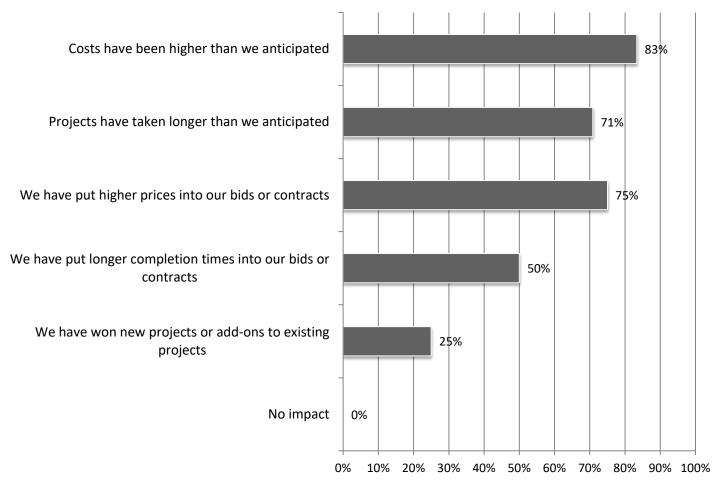
0% 10% 20% 30% 40% 50% 60% 70% 80% 90% 100%

4. Do you expect any changes in the availability of hourly craft or salaried personnel over the coming 12 months? Responses: 24



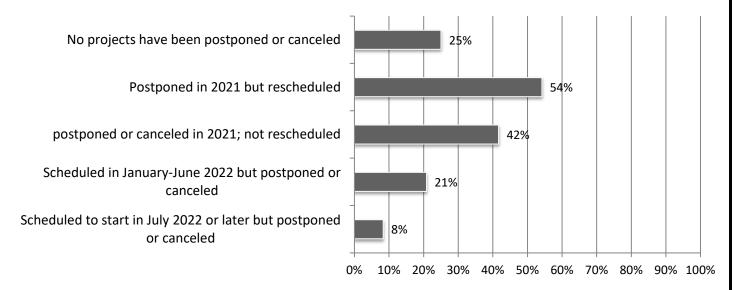




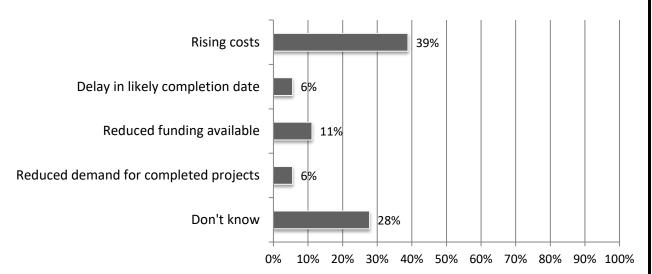




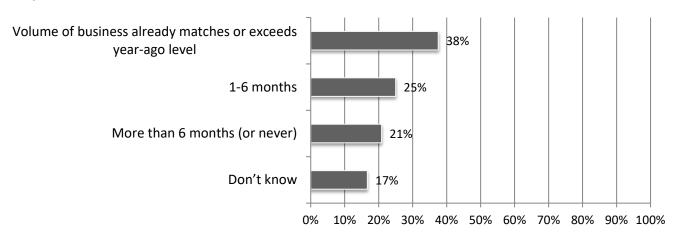
8. Did an owner postpone or cancel any projects that were scheduled to start in 2021 or 2022? (mark all that apply) Responses: 24

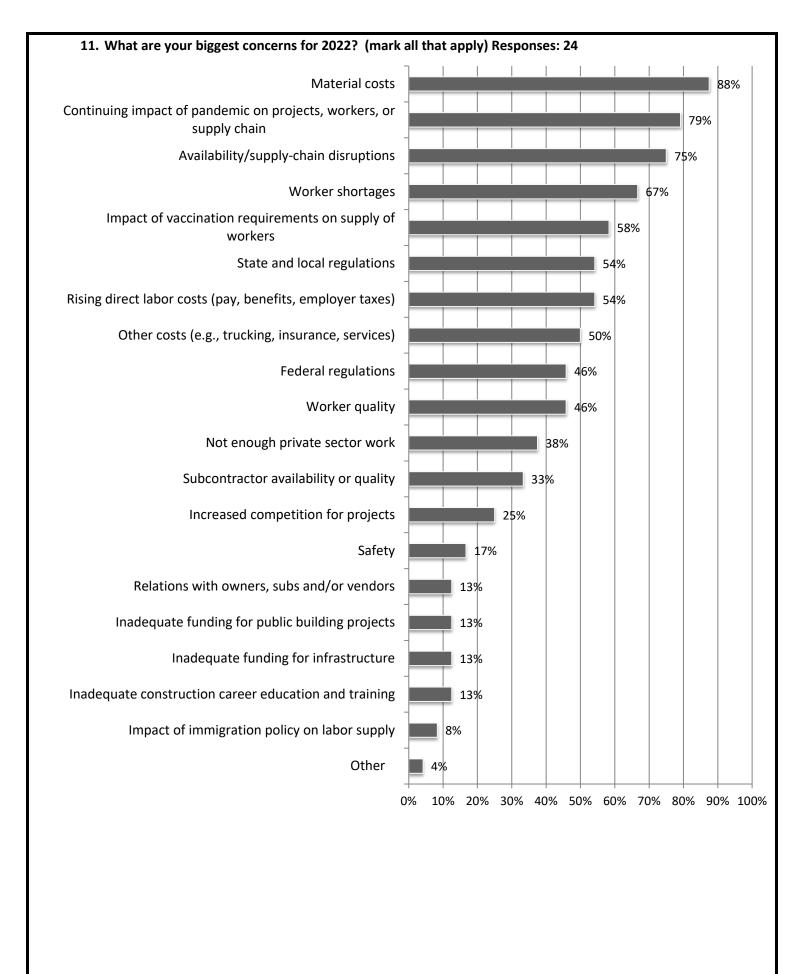


9. If projects were postponed or canceled, what was the main reason? Responses: 18

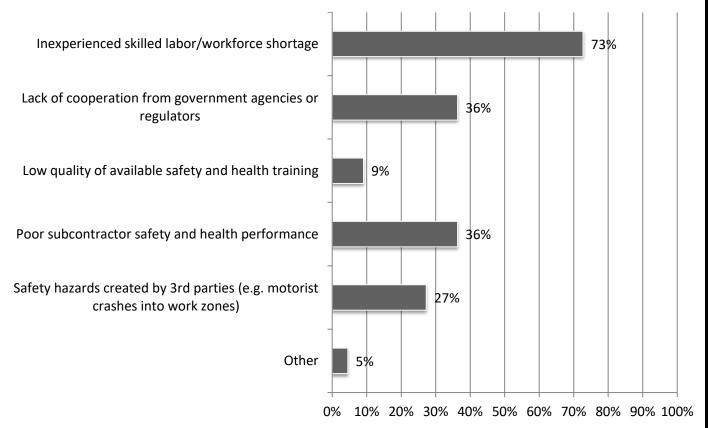


10. When do you expect your firm's volume of business will return to its normal level relative to one year earlier? Responses: 24



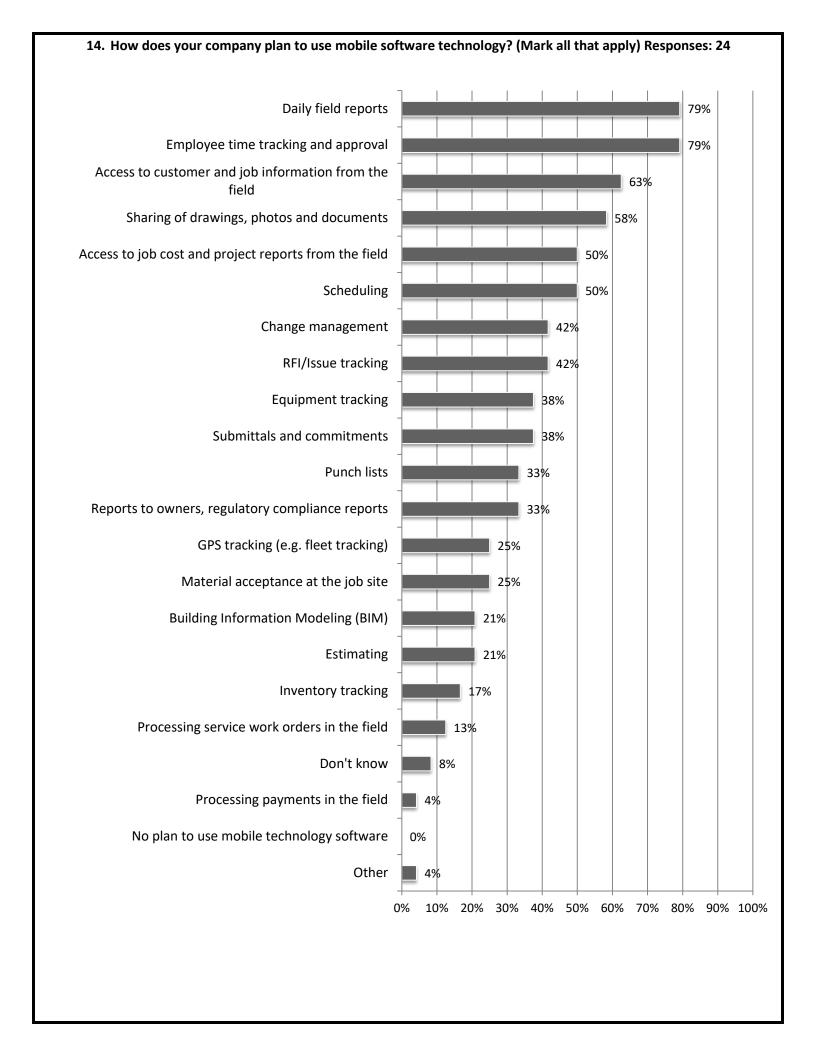


12. What challenges, if any, do you see regarding the safety and health of your firm's workers (mark all that apply)? Responses: 22

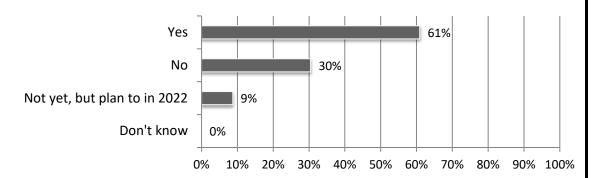


13. Compared to 2021, will your firm's 2022 investment in the following technologies change? (mark all that apply) Responses: 24

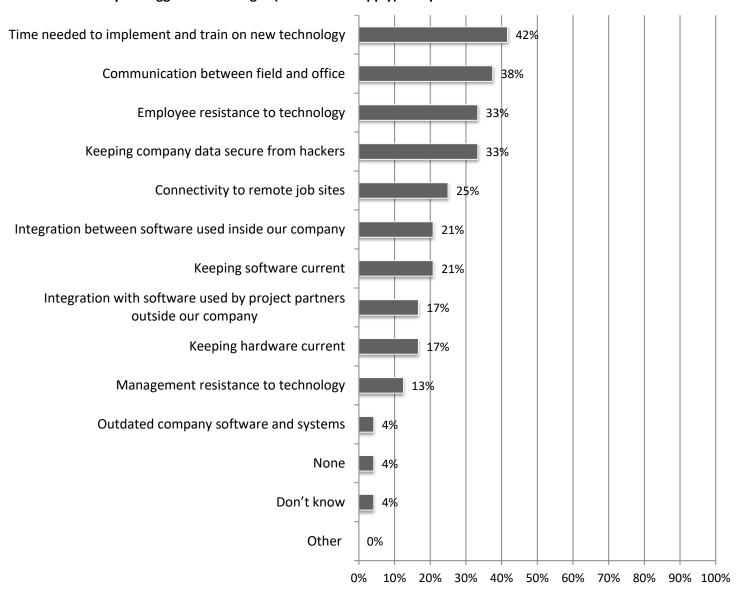
	Increase	Decrease	No change
Prequalification software	32%	0%	68%
Document management software	29%	0%	71%
Estimating software	26%	0%	74%
Client relationship management (CRM) software	25%	0%	75%
Scheduling software	24%	0%	76%
Tool/asset management/tracking	21%	0%	79%
Human resources (HR) software	20%	5%	75%
Payroll software	20%	0%	80%
Project management software	16%	5%	79%
Fleet tracking/management software	14%	5%	81%
Accounting software	13%	0%	87%
Project collaboration software	6%	6%	89%
Service management software	6%	0%	94%
Subcontractor bid management/ITB software	6%	0%	94%
Building Information Modeling (BIM)	5%	0%	95%



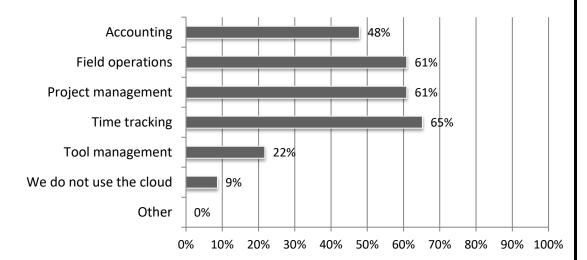
15. Does your firm currently have a formal IT plan to support your business objectives? Responses: 23



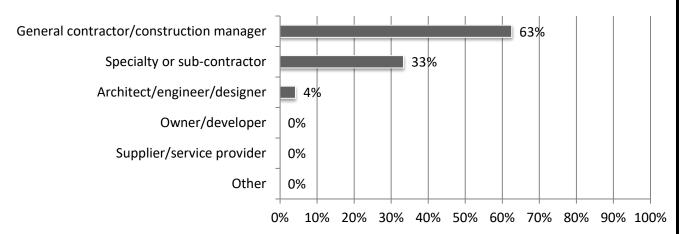
16. What are your biggest IT challenges (mark all that apply)? Responses: 24



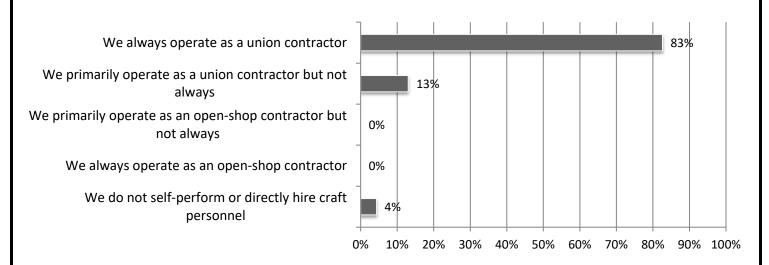
17. Does your firm use cloud-hosted technology in any of the following ways (mark all that apply)? Responses: 23



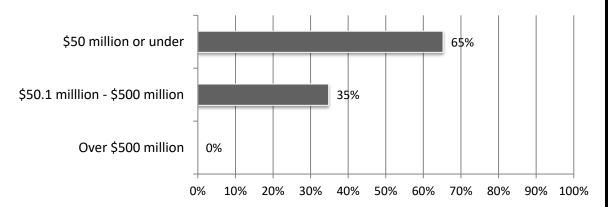
18. What best describes your firm? Responses: 24



19. When you self-perform construction work, do you operate as a union contractor or an open-shop contractor? Responses: 23



20. Estimate the total dollar amount of work your firm performed in 2021. Responses: 23



21. How many total employees does your firm employ at all of its locations? Responses: 24

