



ENROLLMENT GUIDE

A National Rebate Incentive Program for Associated General Contractors Members from Home Depot

- Enroll to receive a potential 2% semi-annual rebate on all qualifying pre-tax purchases*
- Convenient payment options register credit cards, debit cards, checking accounts, p-cards, Pro Purchase Cards, and The Home Depot Accounts to get credit for spend*
- Sign up and start saving, visit homedepot.com/c/pro_xtra



For assistance call 866-333-3551

With membership in ProXtra, you get access to benefits tailored specifically for Pros: exclusive savings, dedicated service, job-lot quantities, volume pricing, same-day delivery, and more. It's our way of showing how much we understand your needs and value your business.

Thanks,

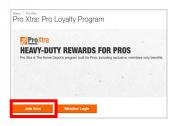


*Credit cards" are described as forms of payment including credit cards, P-cards, checking accounts, Pro Purchase cards, or Home Depot Net 30 accounts (for PO purchases) that will be used to make purchases from The Home Depot. These forms of payment must be registered and have the AGC specific agreement code assigned to receive a potential annual rebate. Minimum rebate period spend of \$12,500 required during a semi-annual rebate period to receive a rebate. ©2021 Home Depot Product Authority, LLC reserved



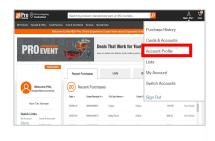
ENROLLMENT STEPS

Register for ProXtra with Home Depot to take advantage of the partnership with Associated General Contractors



Create an Account C Back Errall Address Plassacod Show Zp Code Weilly my mobile runbar visit tout message or phone call the property of the transparence of the

Create a Pira Account Create a Pira Name Account Conseque a Conference and Account Accou



1. SIGN UP

Go to Homedepot.com/c/Pro Xtra and click "Join Now"

2. CREATE ACCOUNT

Complete required fields and check box for "Yes, enroll me in the Pro Xtra loyalty program", then click "Next"

3. COMPLETE REGISTRATION

Enter in your company information into the required fields, select your Business or Trade type, and click "Register for Pro Xtra"

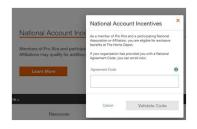
4. ACCESS ACCOUNT PROFILE

Click the drop down menu in the top right of the page and select "Account Profile"



5. SCROLL TO PRICING

Scroll down the page and choose "Pricing"



6. SCROLL DOWN TO NATIONAL ACCOUNT INCENTIVES

Choose Learn More
Then, enter in Agreement
Code AGC.
Hit validate code



7. ACCESS CARDS & ACCOUNTS

Click the drop-down menu in the top right of the page and select "Cards & Accounts"



8. ADD CREDIT CARD

Click "Add Card"
Then input information
to add card for tracking
of spend under the
program



For any questions, call 866-333-3551 or visit homedepot.com/c/pro xtra

Credit cards" are described as forms of payment including credit cards, P-cards, checking accounts, Pro Purchase cards, or Home Depot Net 30 accounts (for PO purchases) that will be used to make purchases from The Home Depot. These forms of payment must be registered and have the AGC specific agreement code assigned to receive a potential annual rebate. Minimum rebate period spend of \$12,500 required during a semi-annual rebate period to receive a rebate. ©2021 Home Depot Product Authority, LLC reserved



OPTIONAL BULK UPLOAD ENROLLMENT STEPS

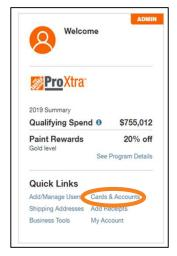
Bulk upload of credit card numbers to an existing ProXtra account



1. LOG INTO YOUR ACCOUNT FROM HOMEDEPOT.COM



3. GO TO CREDIT CARDS TAB AND CLICK ON BULK ADD CARDS



2. GO TO CARDS AND ACCOUNT PAGE IN THE OUICK LINKS



4. FILL IN INFORMATION ON POP UP WINDOW AND ENTER CARD FILE/NUMBERS*



For any questions, call 866-333-3551 or visit homedepot.com/c/pro_xtra

* - If the card is already on the account, once the upload is done it will show that a card failed. But it will not prevent the other cards from successfully uploading.