

Quality People. Quality Projects.

# 2019 Construction Outlook Survey Results Midwest Results

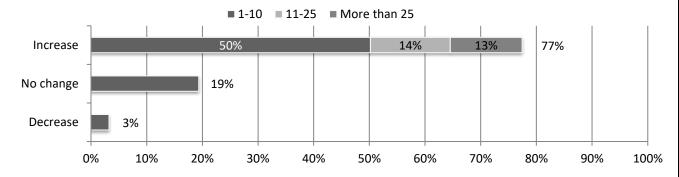
Total Responses: 313. Responses varied for some questions. Percentages are based on responses to each question and may not sum to 100 due to rounding.

1. Compared to 2018, do you expect the available dollar volume of projects you compete for in 2019 to be (answer for all market areas in which your business operates):

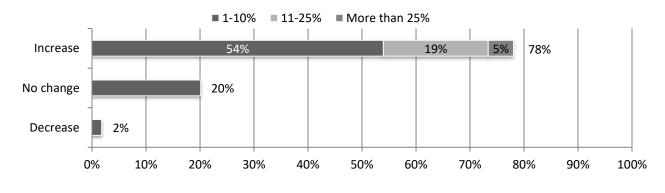
Market	Higher	Lower	Same	Net*
Hospital	36%	14%	50%	22%
Manufacturing	29%	14%	57%	15%
K-12 School	30%	15%	55%	15%
Private Office	24%	10%	66%	14%
Retail, Warehouse, Lodging	29%	15%	56%	14%
Water/Sewer	24%	10%	66%	14%
Public Building	22%	10%	69%	12%
Highway	25%	13%	62%	12%
Transportation (e.g., transit, rail, airport)	23%	12%	65%	11%
Power	23%	12%	65%	11%
Federal (e.g., VA, GSA, USACE, NAVFAC)	21%	12%	68%	9%
Higher Education	20%	17%	63%	4%
MultifamilyResidential	20%	18%	61%	2%
Other	20%	11%	68%	9%

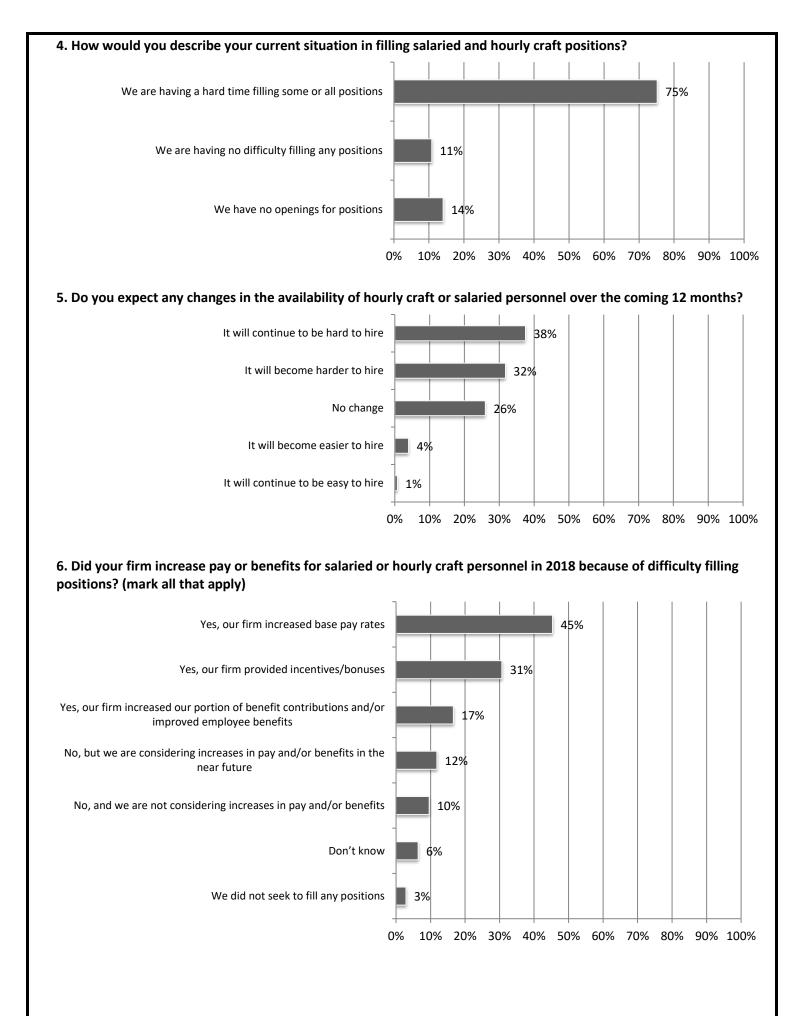
\*Net equals difference between number of "Higher" and "Lower" responses as percent of total.

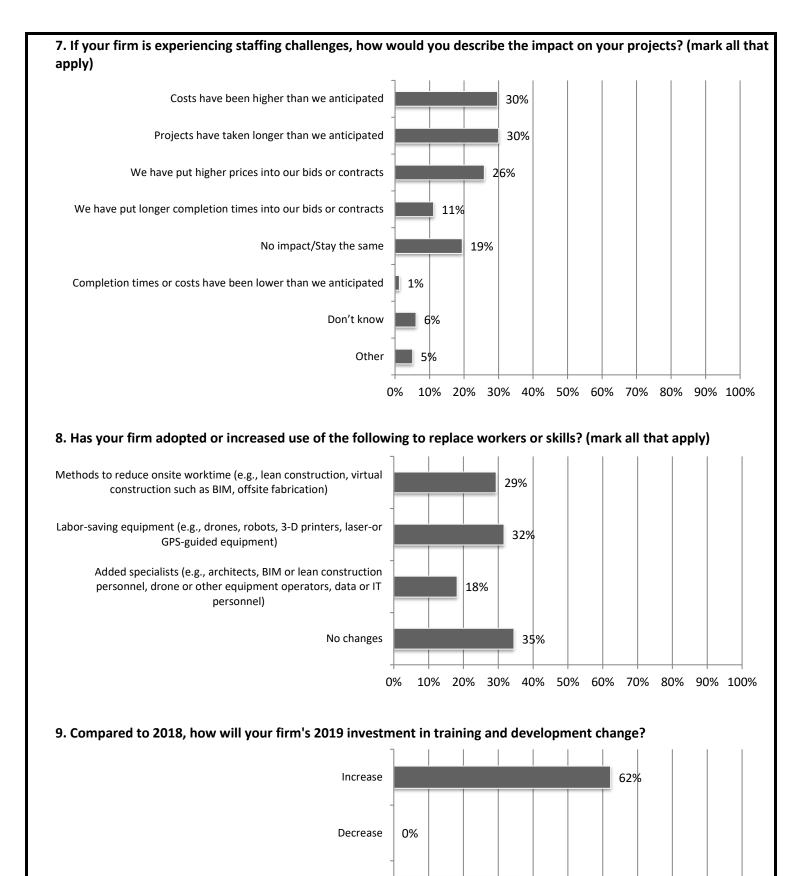
# 2. What <u>numerical</u> change do you expect in your headcount in 2019?



## 3. What percentage change do you expect in your headcount in 2019?



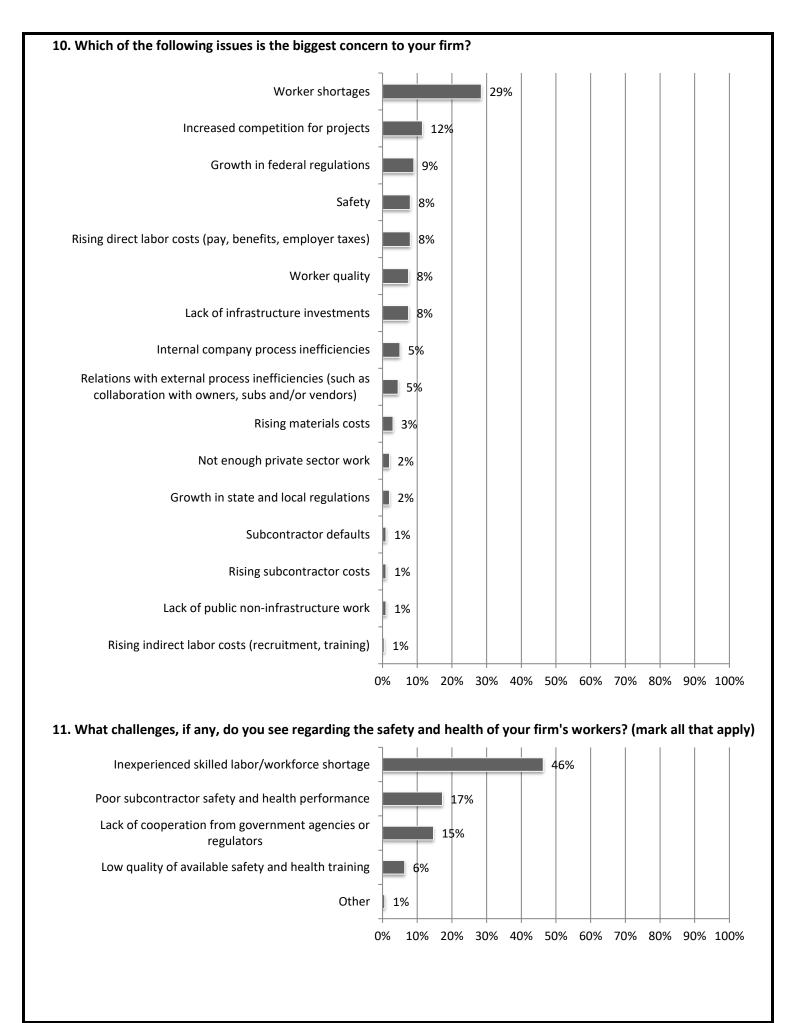




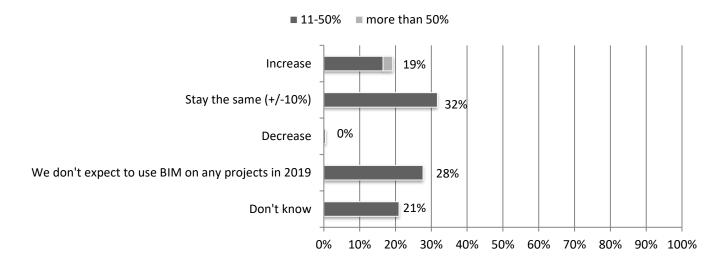
Stay the same

0% 10% 20% 30% 40% 50% 60% 70% 80% 90% 100%

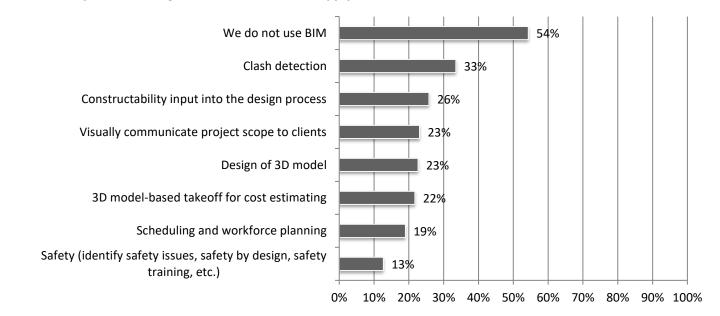
38%



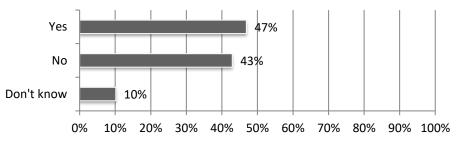
# 12. What change do you expect in 2019 in the number of your firm's projects that involve Building Information Modeling (BIM)?

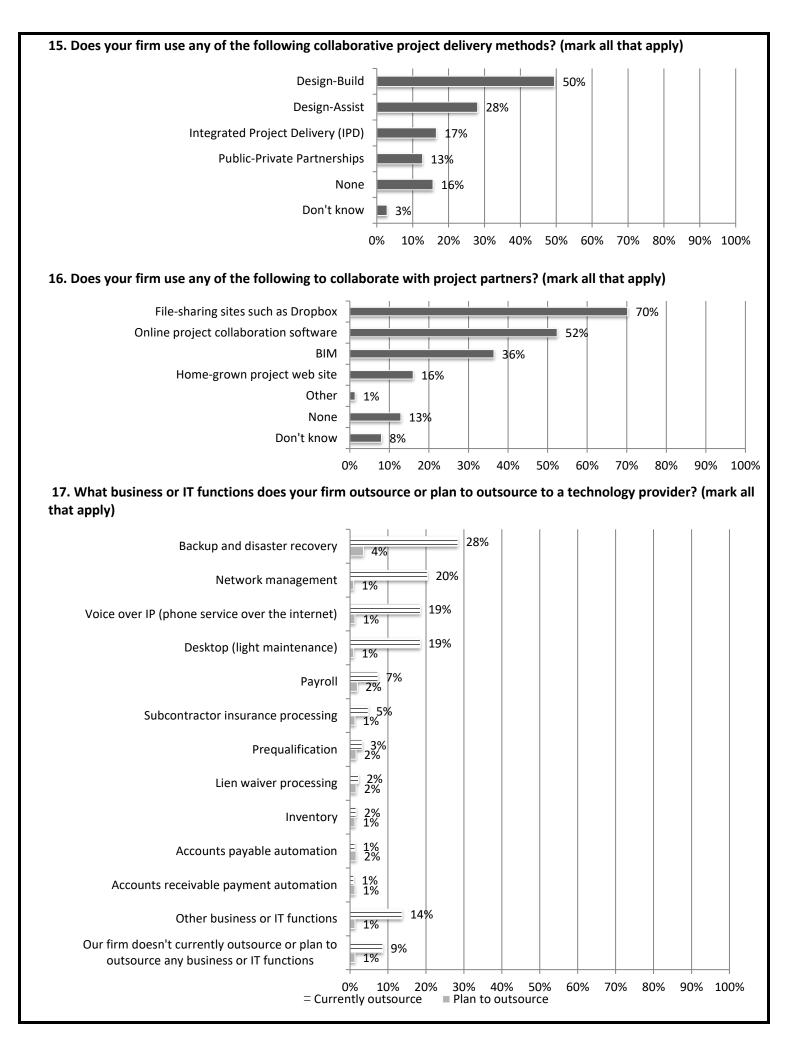


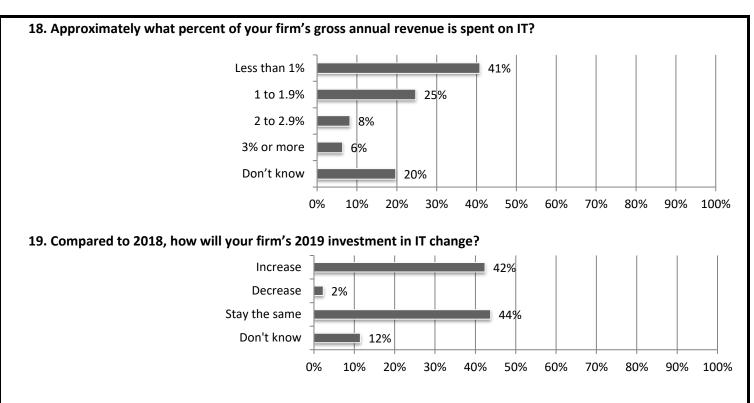
#### 13. What is your firm using BIM for? (mark all that apply)



### 14. Does your firm utilize lean construction principles on its projects and/or in its operation?



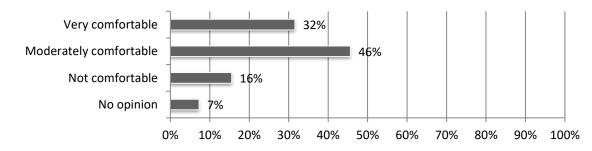


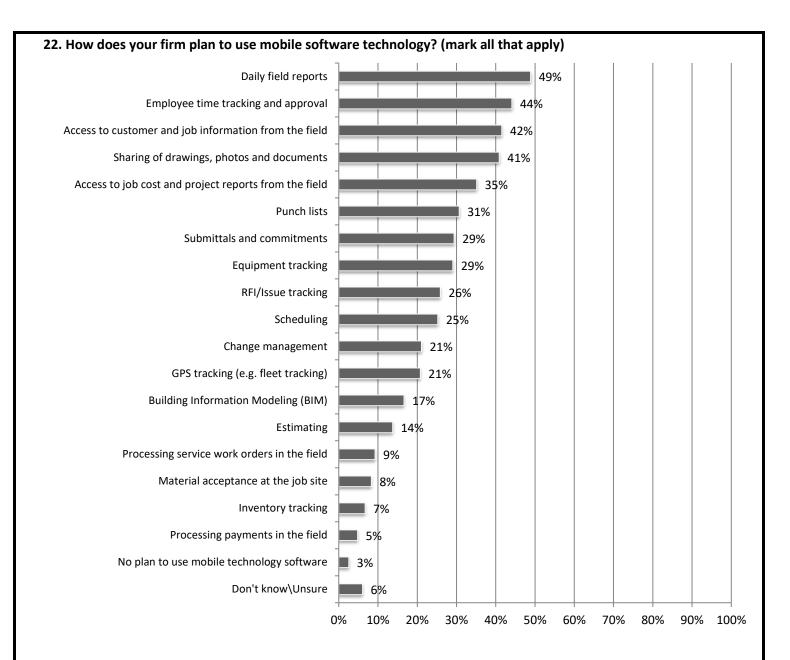


# 20. Compared to 2018, how will your firm's 2019 investment in the following technologies change? (mark all that apply)

Technologies	Increase	Stay the same	Decrease	Unsure
Project management software	31%	59%	0%	11%
Document management software	30%	57%	1%	12%
Estimating software	25%	65%	1%	9%
Scheduling software	24%	65%	1%	11%
Project collaboration software	24%	60%	0%	16%
Building Information Modeling (BIM)	23%	48%	1%	29%
Accounting software	22%	69%	1%	8%
Fleet tracking/management software	21%	65%	1%	13%
Client relationship management (CRM) software	20%	51%	0%	28%
Human resources (HR) software	20%	63%	0%	16%
Payroll software	15%	78%	1%	6%
Service management software	13%	67%	1%	20%
Subcontractor bid management/IT B software	10%	70%	1%	19%
Prequalification software	6%	71%	0%	22%
Other	11%	58%	0%	32%

## 21. How comfortable is your firm with moving its data to the cloud?





23. Which of the following cloud service models does your firm currently use or plan to use? (mark all that apply)

