

Quality People. Quality Projects.

# 2019 Construction Outlook Survey Results Louisiana Results

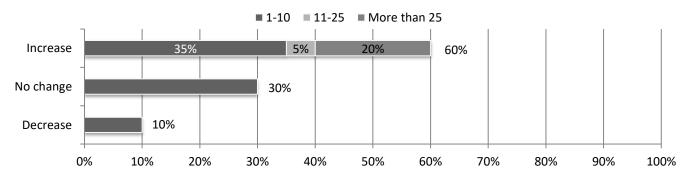
Total Responses: 22. Responses varied for some questions. Percentages are based on responses to each question and may not sum to 100 due to rounding.

1. Compared to 2018, do you expect the available dollar volume of projects you compete for in 2019 to be (answer for all market areas in which your business operates):

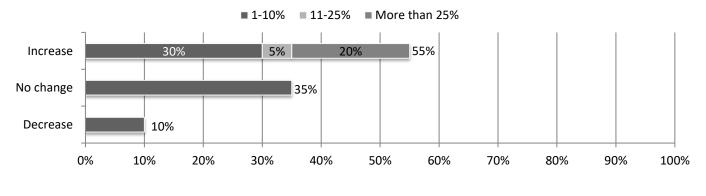
Market	Higher	Lower	Same	Net*
Hospital	36%	9%	55%	27%
Federal (e.g., VA, GSA, USACE, NAVFAC)	38%	13%	50%	25%
Retail, Warehouse, Lodging	33%	17%	50%	17%
Highway	38%	31%	31%	8%
Water/Sewer	23%	15%	62%	8%
Power	33%	33%	33%	0%
Multifamily Residential	29%	29%	43%	0%
Manufacturing	20%	30%	50%	-10%
Public Building	17%	33%	50%	-17%
Transportation (e.g., transit, rail, airport)	27%	45%	27%	-18%
Private Office	9%	36%	55%	-27%
K-12 School	10%	40%	50%	-30%
Higher Education	9%	45%	45%	-36%
Other	50%	25%	25%	25%

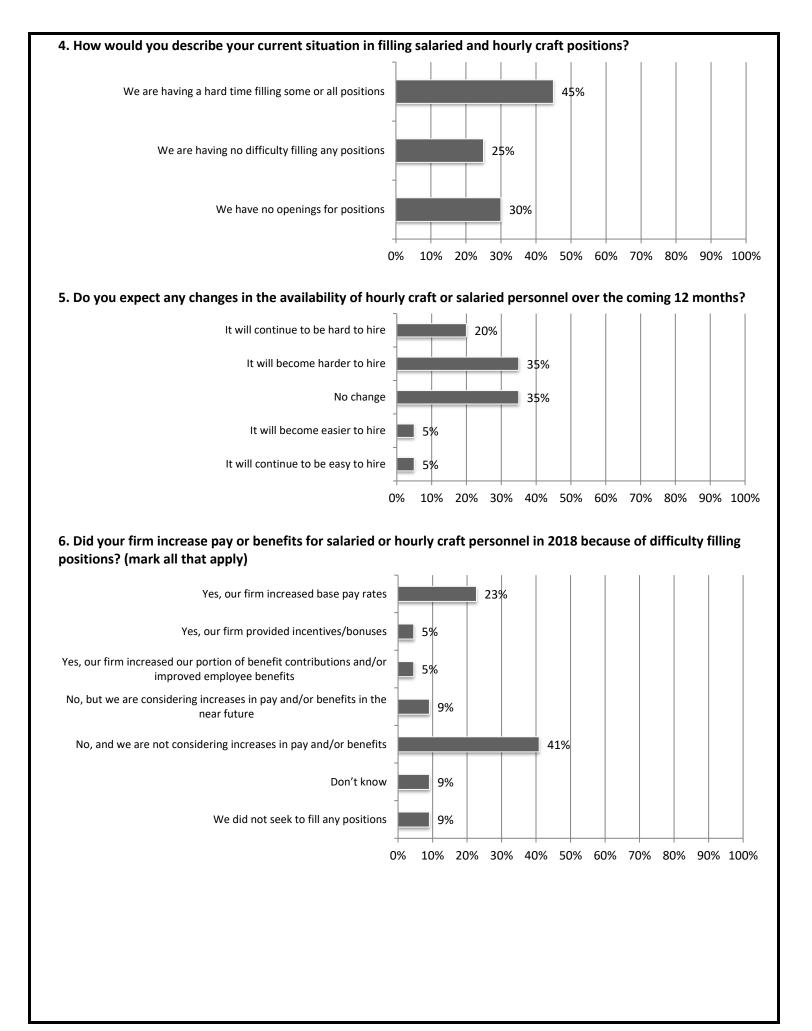
\*Net equals difference between number of "Higher" and "Lower" responses as percent of total.

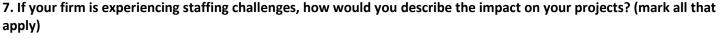
## 2. What numerical change do you expect in your headcount in 2019?

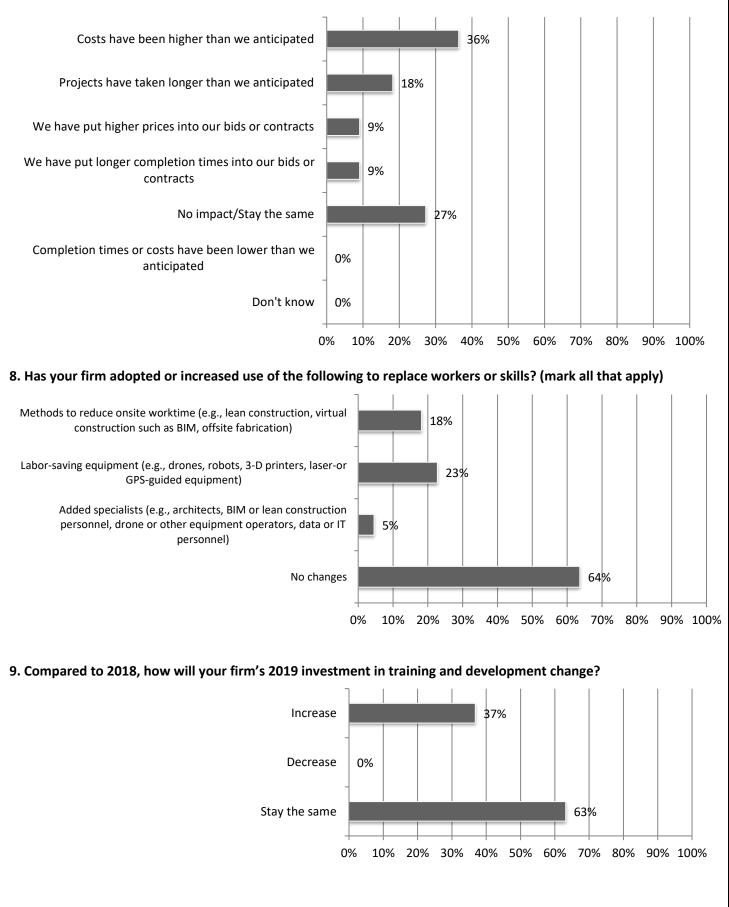


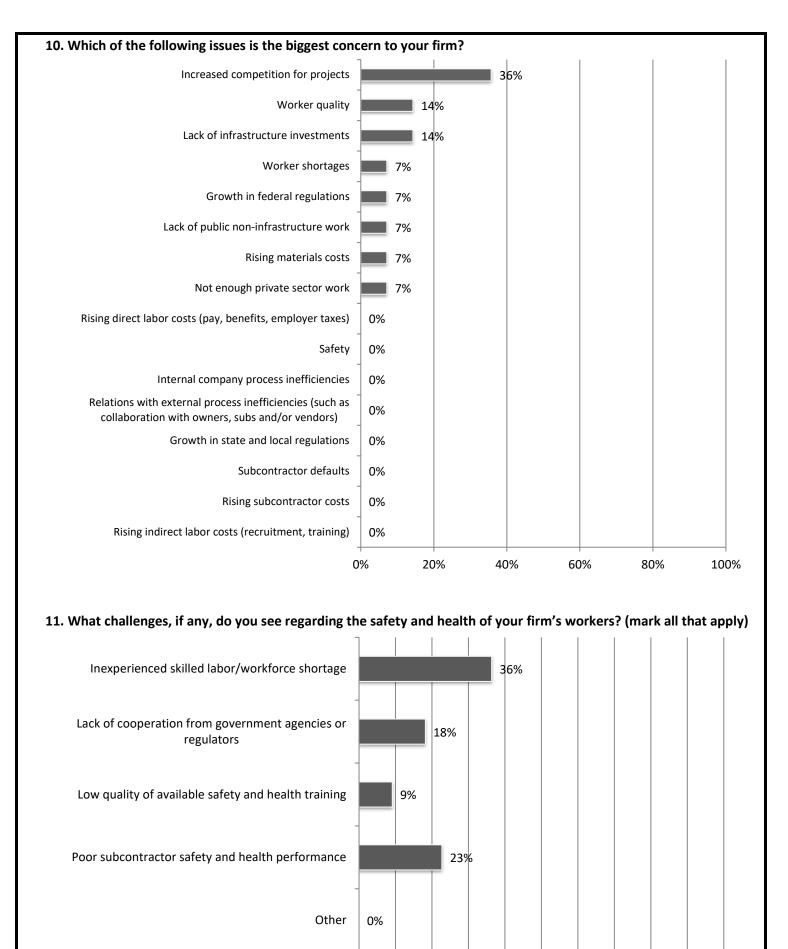
## 3. What percentage change do you expect in your headcount in 2019?





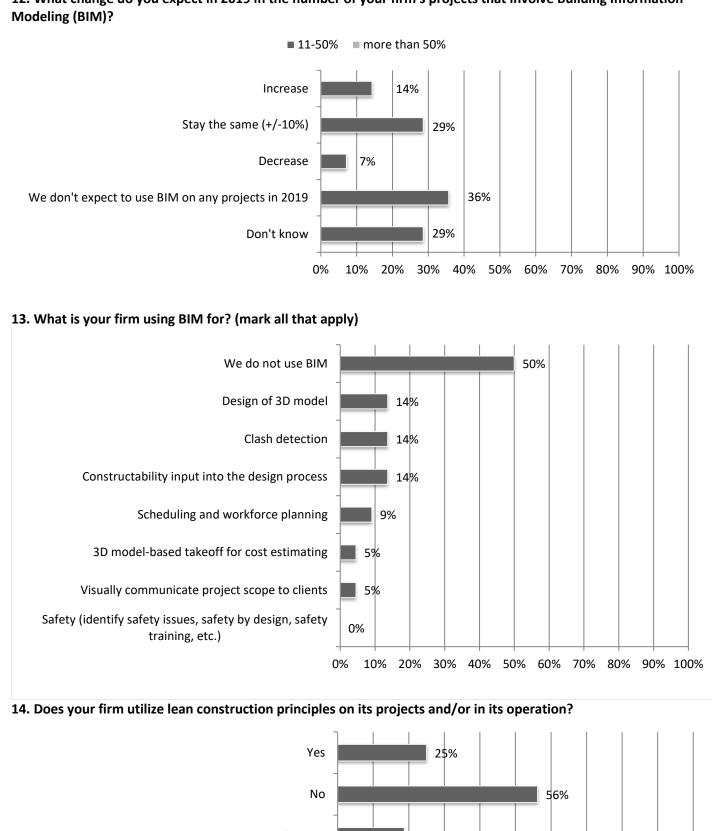


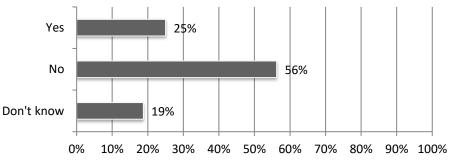


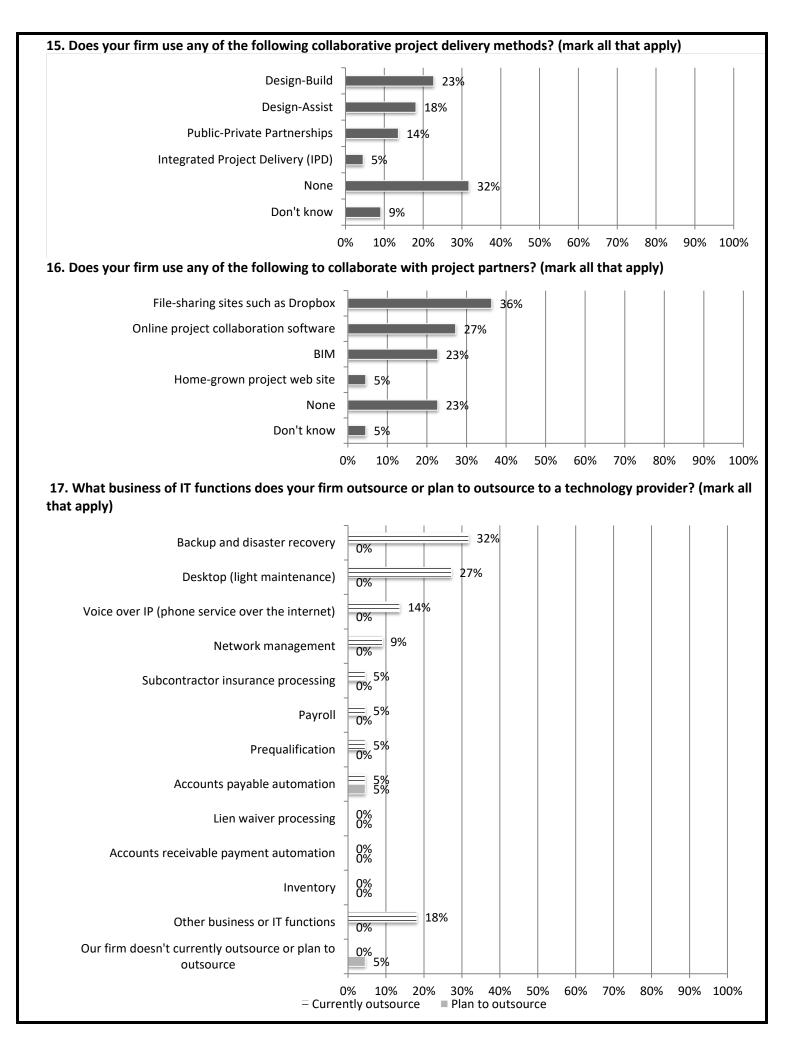


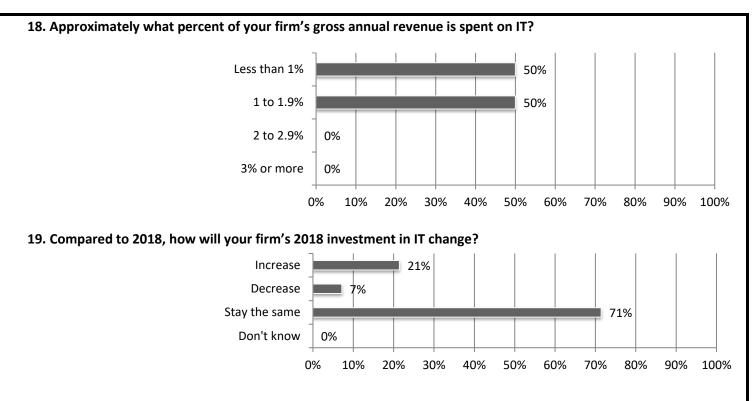
0% 10% 20% 30% 40% 50% 60% 70% 80% 90% 100%

# 12. What change do you expect in 2019 in the number of your firm's projects that involve Building Information Modeling (BIM)?





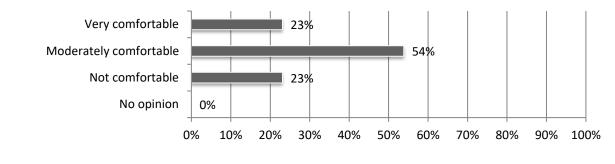


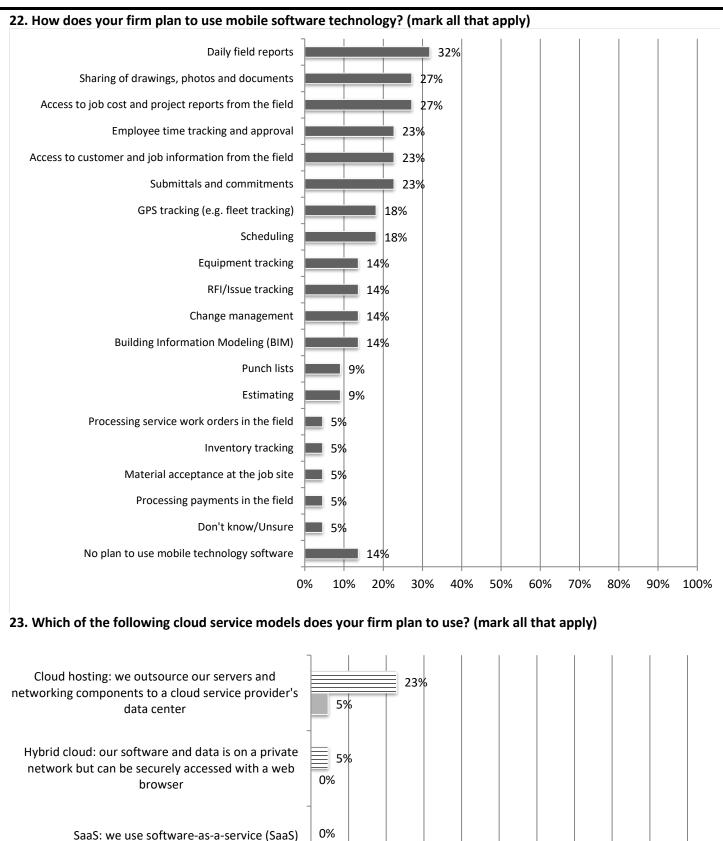


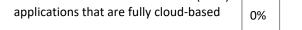
# 20. Compared to 2018, how will your firm's 2019 investment in the following technologies change? (mark all that apply)

Technologies	Increase	Stay the same	Decrease	Unsure
Project management software	27%	36%	0%	36%
Human resources (HR) software	18%	55%	0%	27%
Estimating software	17%	50%	0%	33%
Scheduling software	17%	58%	0%	25%
Accounting software	14%	79%	0%	7%
Service management software	9%	45%	0%	45%
Client relationship management (CRM) software	9%	45%	0%	45%
Building Information Modeling (BIM)	9%	36%	0%	55%
Fleet tracking/management software	8%	42%	0%	50%
Document management software	8%	62%	0%	31%
Payroll software	7%	71%	0%	21%
Project collaboration software	0%	55%	0%	45%
Subcontractor bid management/ITB software	0%	64%	0%	36%
Prequalification software	0%	64%	0%	36%

## 21. How comfortable is your firm with moving its data to the cloud?







= Currently use Plan to use

20%

10%

0%

30%

40%

50%

60%

70%

80%

90% 100%

