





Quality People. Quality Projects.

2017 Construction Outlook Survey Results Kansas Results

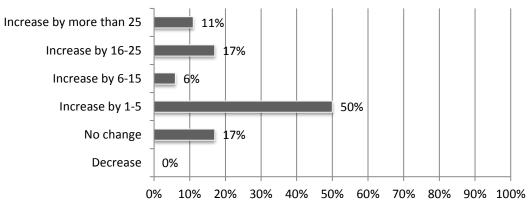
Total Responses: 24. Responses varied for some questions. Percentages are based on responses to each question and may not sum to 100 due to rounding.

1. Compared to 2016, do you expect the available dollar volume of projects you compete for in 2017 to be:

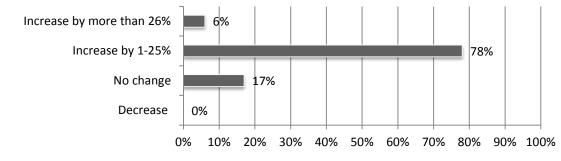
Market	Higher	Lower	Same	Net*
All projects	55%	9%	36%	45%
Water/Sewer	36%	0%	64%	36%
Manufacturing	33%	0%	67%	33%
Hospital	38%	8%	54%	31%
Federal (e.g., VA, GSA, USACE, NAVFAC)	30%	0%	70%	30%
Retail, Warehouse, Lodging	23%	0%	77%	23%
Private Office	21%	7%	71%	14%
Power	10%	0%	90%	10%
Multifamily Residential	18%	9%	73%	9%
Public Building	14%	14%	71%	0%
K-12 School	8%	15%	77%	-8%
Other Transportation (e.g., transit, rail, airport)	11%	22%	67%	-11%
Higher Education	0%	50%	50%	-33%
Highway	8%	42%	50%	-50%

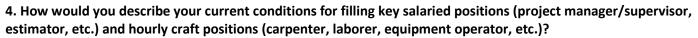
*Net equals difference between number of "Higher" and "Lower" responses as percent of total.

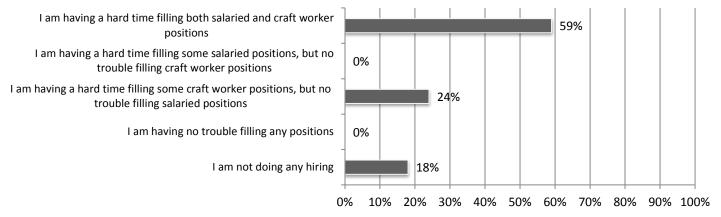
2. What numerical change do you expect in your headcount in 2017?



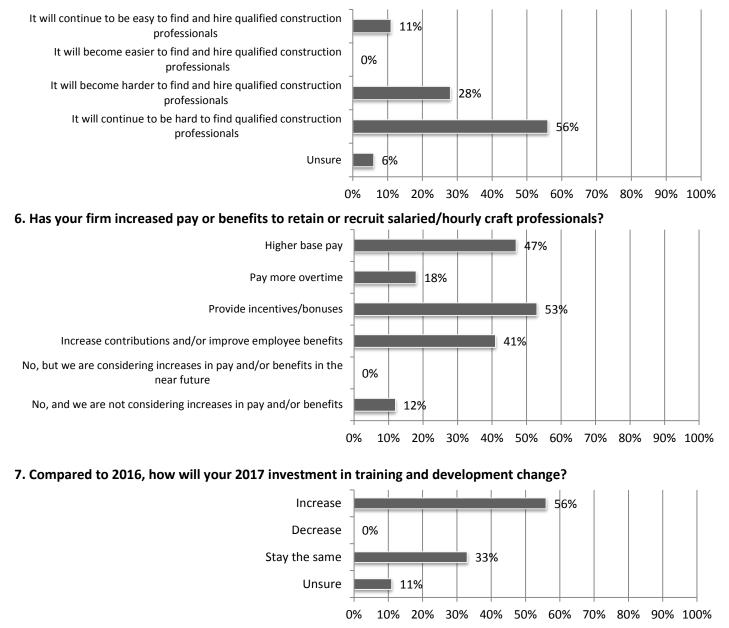
3. What percentage change do you expect in your headcount in 2017?

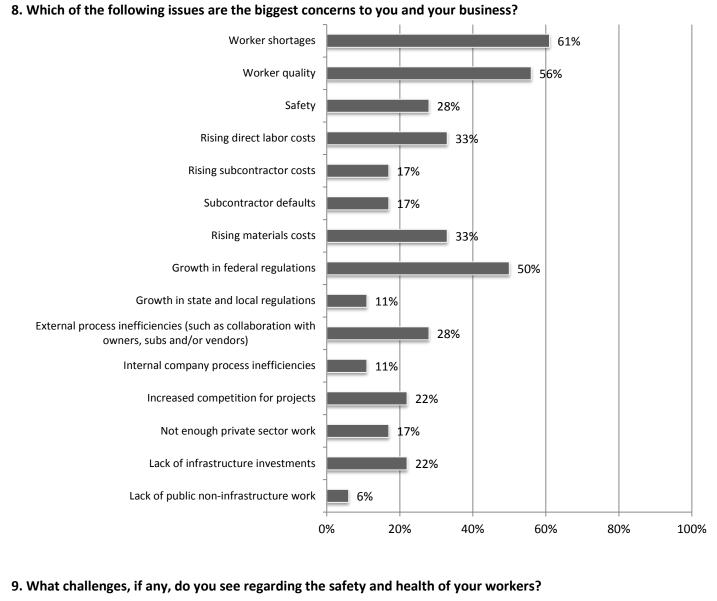


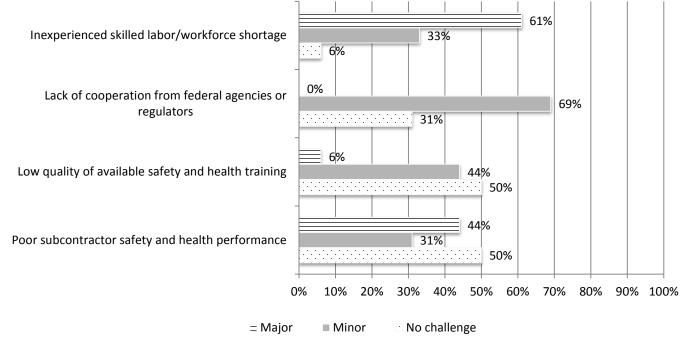




5. Do you expect any changes in the availability of salaried/hourly craft construction professionals over the coming 12 months?







10. How would you describe credit or lending conditions for your company?

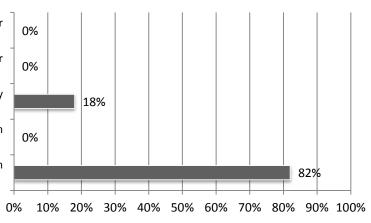
My firm has had a harder time getting bank loans than a year ago

My firm has had an easier time getting bank loans than a year ago

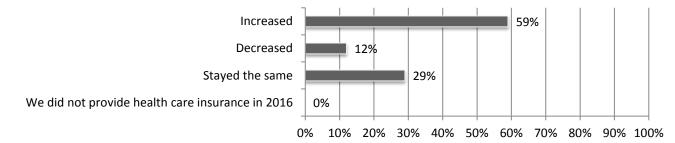
Bank credit has not been an issue for my firm, but has caused my customers' projects to be delayed or canceled

Easier bank credit has enabled customers to move ahead with previously delayed projects

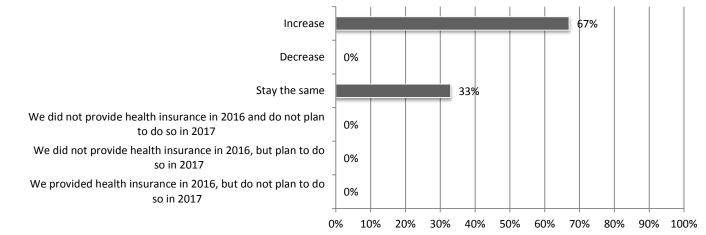
There has been no change in bank lending with regard to my firm or customers



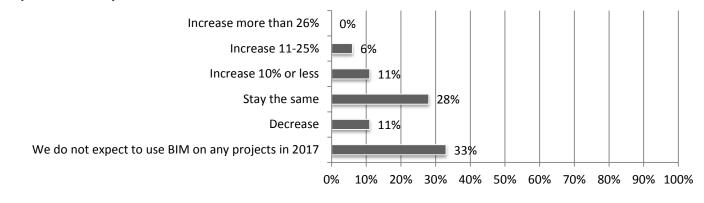
11. Did the cost of providing health care insurance for your employees increase or decrease in 2016?

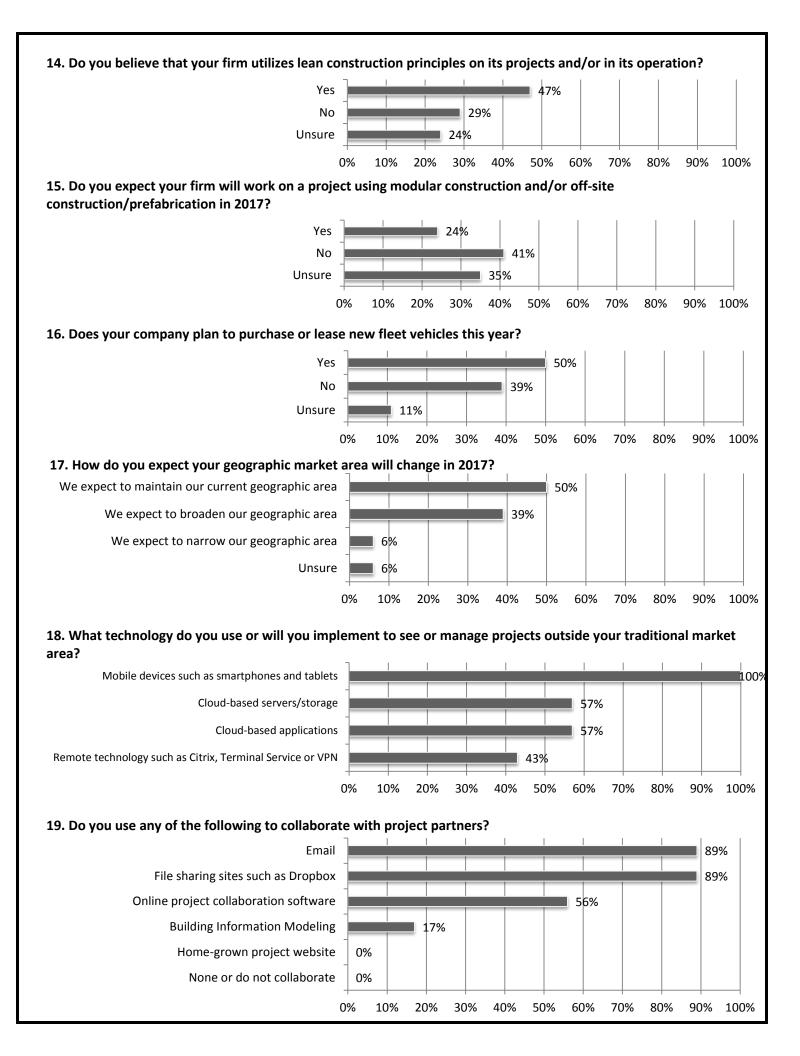


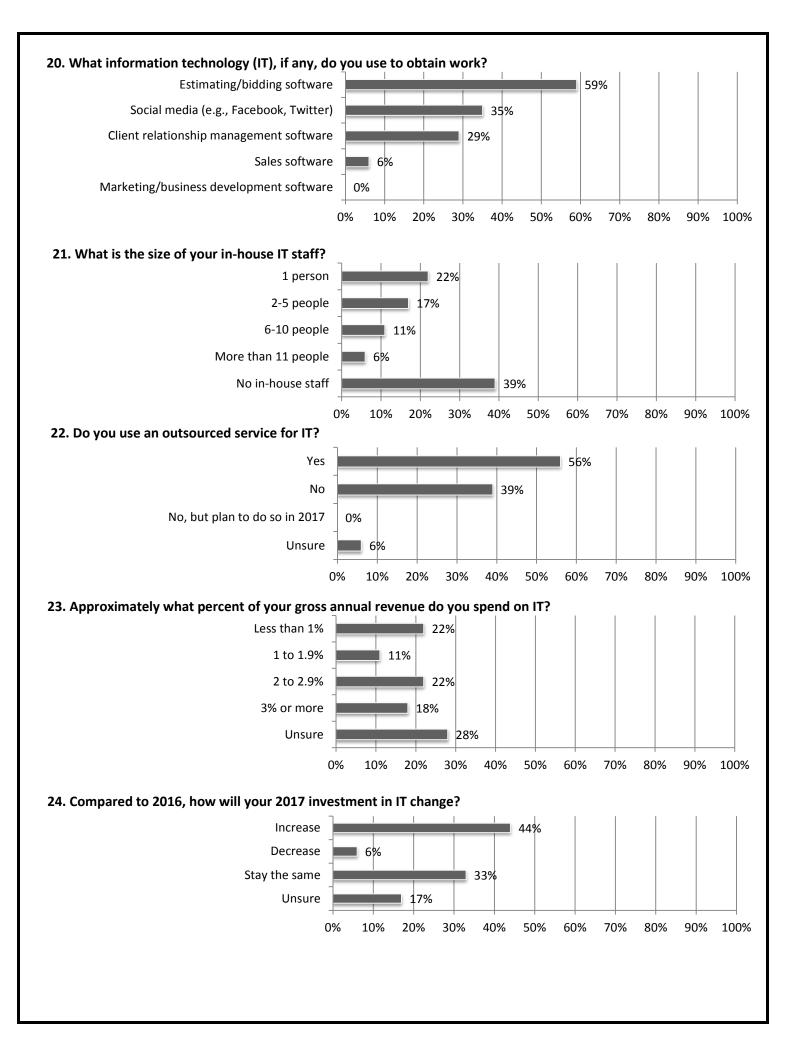
12. Do you expect the cost of providing health care insurance for your employees to increase or decrease in 2017?

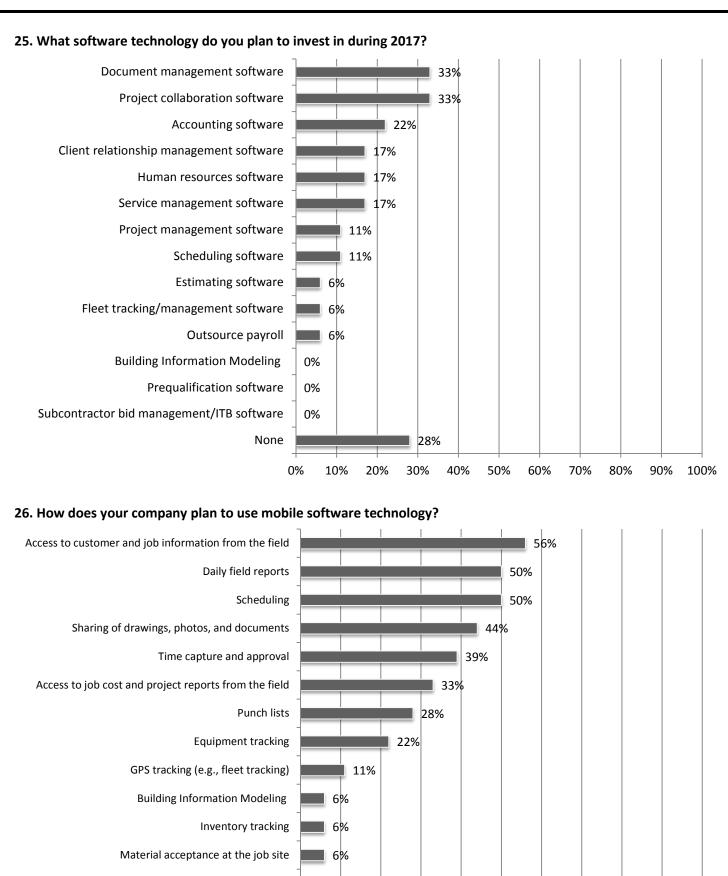


13. Do you expect the amount of projects involving Building Information Modeling (BIM) will increase, decrease or stay the same for you in 2017?









6%

0%

Processing service work orders in the field

Processing payments in the field

0% 10% 20% 30% 40% 50% 60% 70% 80% 90% 100%

