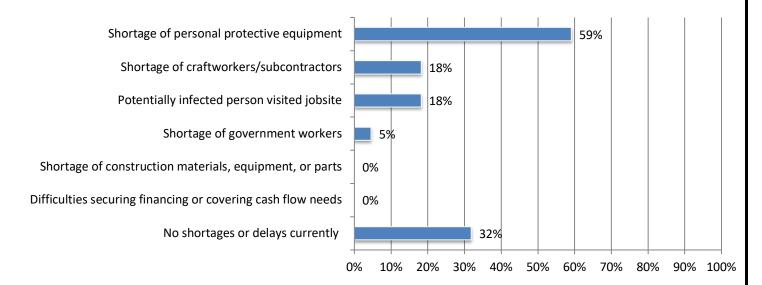


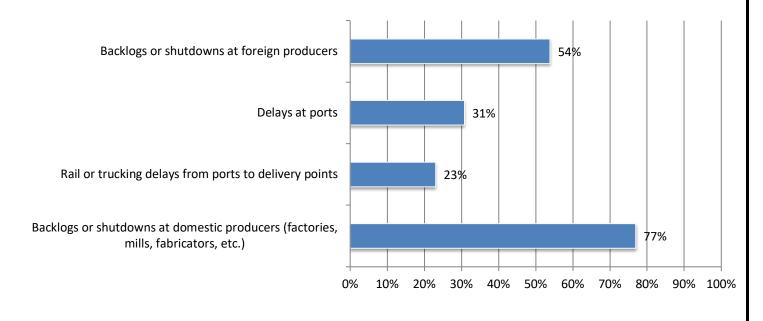
### AGC Coronavirus Survey Florida Results (Feb 19- Mar 4, 2021)

Total Responses: 22. Responses varied for some questions. Percentages are based on responses to each question and may not sum to 100 due to rounding.

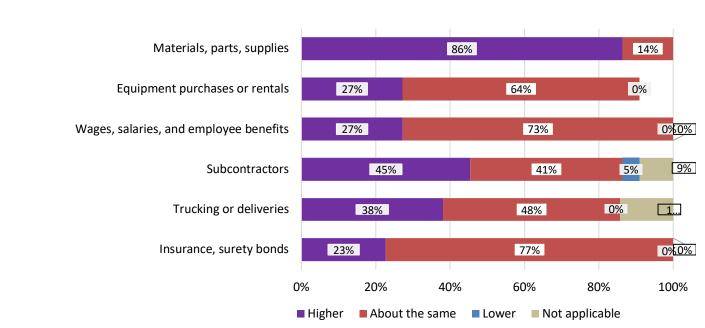
#### 1. Are you currently experiencing any project delays or disruptions due to the following (mark all that apply):



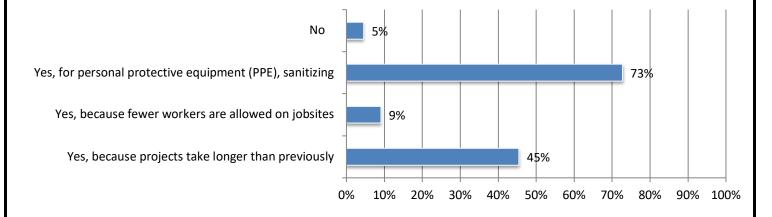
#### 2. What reasons do you believe are responsible for delays of materials, equipment, or parts? (mark all that apply):



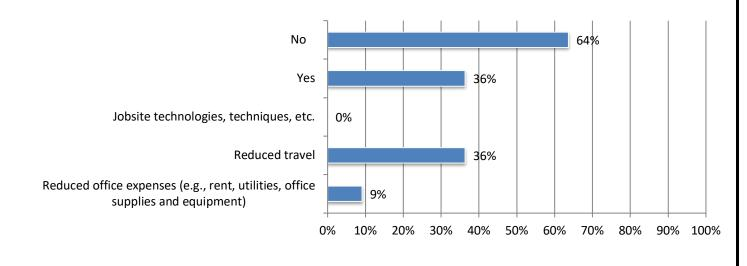


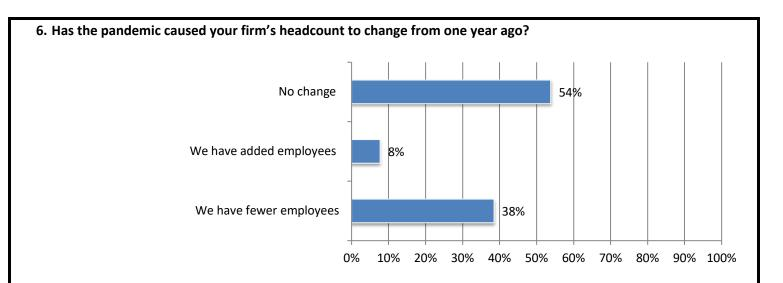


#### 4. Have you incurred additional costs as a result of the pandemic? (mark all that apply)

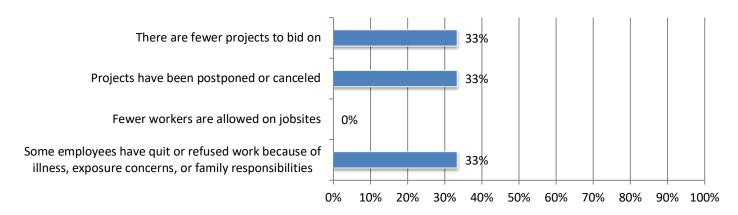


#### 5. Have you achieved any cost savings as a result of the pandemic? (If yes, mark all that apply)

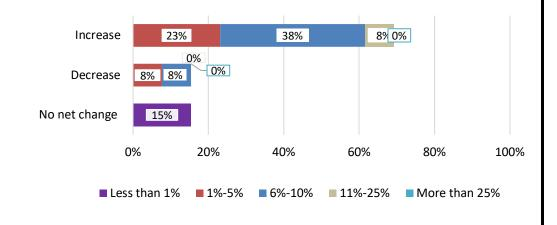




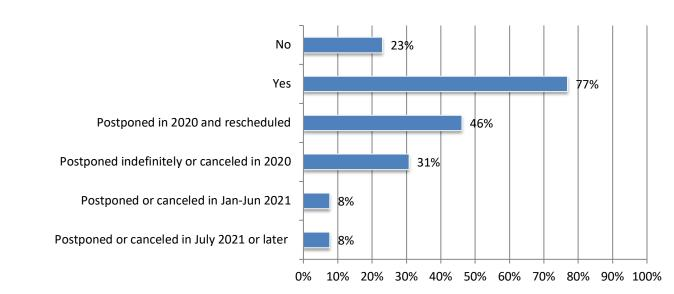
7. If you have fewer employees than one year ago because of the pandemic, please say why (mark all that apply):



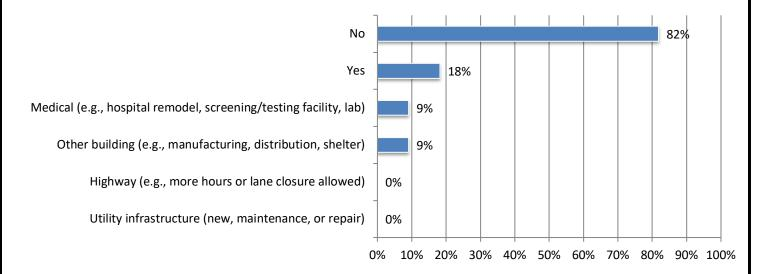
8. How do expect your firm's headcount to change in the next 12 months?




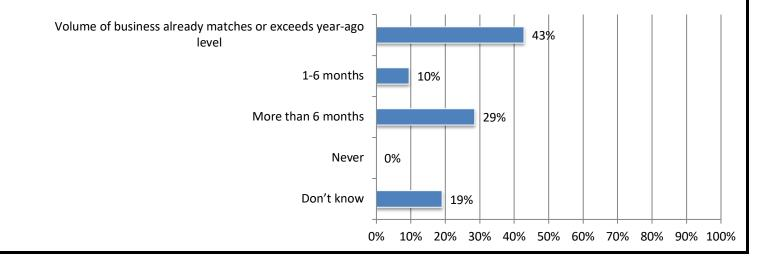




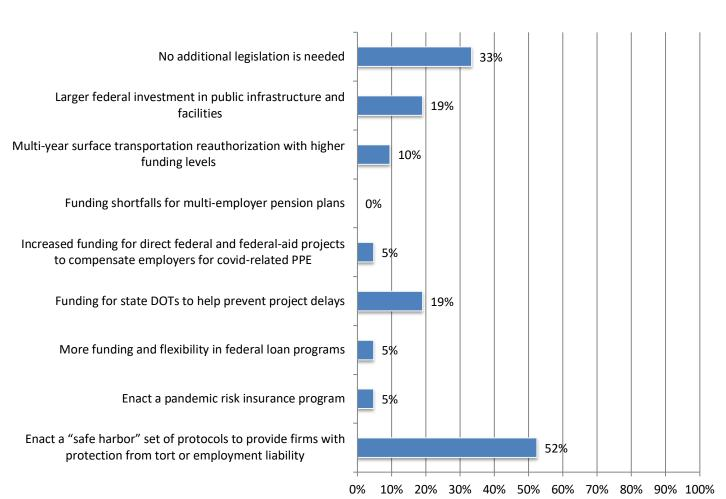
## **10.** In the past 2 months, have you been awarded any new or expanded construction as a result of the pandemic? (mark all that apply)



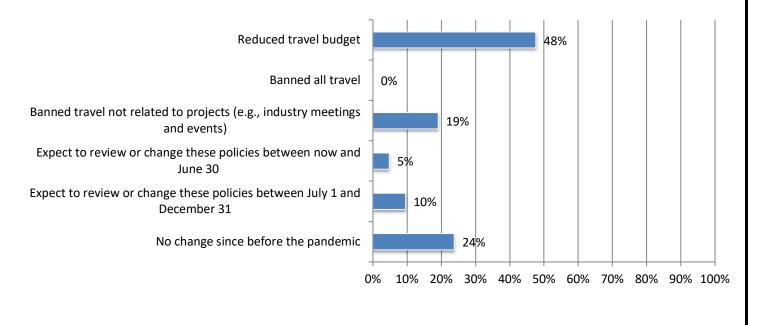




## **12.** If Congress takes further action to address the economic fallout from the coronavirus, which of these measures would be helpful to your business? (mark all that apply)



**13.** What impact, if any, has the pandemic had on your travel budget policies for the remainder of 2021? (mark all that apply)



# 14. Estimate the total dollar amount of work your firm performed during the past 12 months? \$50 million or less

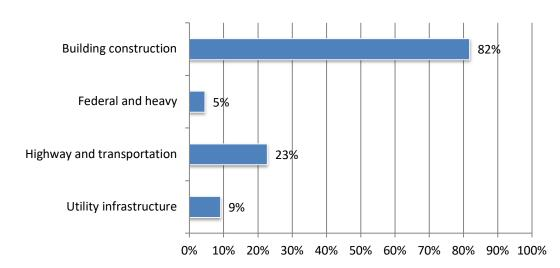
5%



0%

\$50.1 million-\$500 million

Over \$500 million



45%

10% 20% 30% 40% 50% 60% 70% 80% 90% 100%